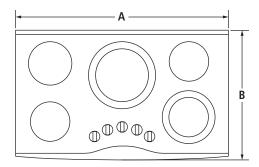
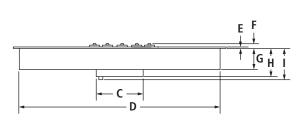
## JENN-AIR® DETAILED PLANNING DIMENSIONS

### 36" ELECTRIC RADIANT COOKTOP JEC9536BD – 353%" x 47%" x 211/2"

### PRODUCT DIMENSIONS

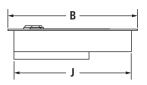


TOP VIEW



MOD	DEL #	JEC9536BD			
		in	cm		
Α	Overall width	35¾	89.7		
В	Overall depth	<b>21</b> <sup>1</sup> / <sub>2</sub>	54.6		
С	Width of control cover plate	81/8	20.5		
D	Width of recessed cooktop	341/4	86.9		
Е	Height of cooking surface	1/8	0.4		
F	Height with knobs	1 1/8	2.8		
G	Height of recessed cooktop	31/2	8.9		
н	Recessed height including control cover plate	41/2	11.4		
I	Recessed height including electrical conduit	47/8	12.4		
J	Depth of recessed cooktop	201/8	51.0		

FRONT VIEW



SIDE VIEW

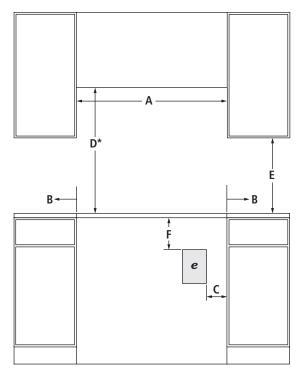




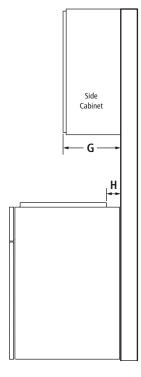
## JENN-AIR® DETAILED PLANNING DIMENSIONS

### 36" ELECTRIC RADIANT COOKTOP JEC9536BD – 353/8" x 47/8" x 211/2"

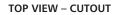
### OPENING/CLEARANCE DIMENSIONS



#### FRONT VIEW



### SIDE VIEW



MOD	EL #	JEC9536BD			
		in	cm		
Α	Width of combustible area above cooking surface (min.)	36	91.4		
В	Width from cooktop to fixed wall or other combustible material (min.)	21/2	6.4		
С	Width to outer edge of outlet (min.)	10	25.4		
D*	Height to bottom of uncovered wood or metal cabinet above cooking surface (min.)	30	76.2		
E	Height to bottom of uncovered wood or metal cabinet (min.)	18	45.7		
F	Height to top edge of outlet (min.)	12	30.5		
G	Depth of upper cabinet	13	33.0		
Н	Depth from cutout to wall (min.)	3/4	1.9		
I	Width of cutout	345⁄8	87.9		
J	Depth of cutout	203⁄8	51.9		
к	Depth from cutout to front of countertop	21/8	5.4		
е	Recommended electrical access location				

\*Dimension can be reduced by 6" (15.2 cm) when bottom of wood or metal cabinet is covered by not less than <sup>1</sup>/4" (0.6 cm) flame retardant millboard covered with not less than No. 28 MSG sheet metal, 0.015" (0.4 mm) stainless steel, 0.024" (0.6 mm) aluminum or 0.020" (0.5 mm) copper.

If installing a hood or microwave hood combination above the cooktop, follow the hood or microwave hood combination instructions for dimensional clearances above the cooking surface.

#### ELECTRICAL REQUIREMENTS

240 volt, 60 Hz, 40-amp fused, grounded circuit is required. A dedicated circuit is recommended.  $48^{\circ}$  (121.9 cm) of  $1/2^{\circ}$  (1.3 cm) I.D. flexible cable is provided.

#### LOCATION REQUIREMENTS

- To ensure cooktop base clearance, cabinet side walls need to be wider than the cutout.
- If cabinet has a drawer, allow a 5<sup>1</sup>/4" (13.3 cm) minimum clearance between countertop and top of drawer.

# COOKTOP OVER SINGLE WALL OVEN INSTALLATION REQUIREMENTS

- For approved model number combinations, refer to the under counter label on the bottom of the cooktop burner box.
- To install a cooktop over a single wall oven, refer to page 3.



Product dimension, cutout and installation specifications are provided for planning purposes only. Before installing any product, be sure to verify cutout dimensions and electrical/gas connections as actual product dimensions may vary.

## SINGLE WALL OVEN AND COOKTOP COMBINATIONS

For the approved model number combinations, refer to the under counter label located on top of the oven chassis and on the bottom of the cooktop burner box.

## APPROVED MODEL NUMBER COMBINATIONS

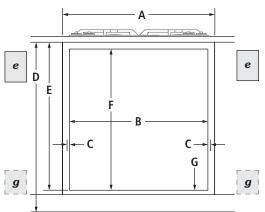
### SINGLE WALL OVENS

30-Inch: JJW3430W, JJW2430W, JJW2330W 27-Inch: JJW2427W, JJW2327W

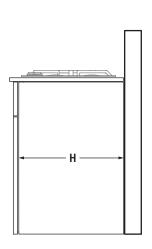
### INDUCTION COOKTOPS

36-Inch: JIC4536X 30-Inch: JIC4430X

## OPENING/CLEARANCE DIMENSIONS



#### FRONT VIEW – UNDER COUNTER INSTALLATION (with cooktop installed above)



SIDE VIEW – UNDER COUNTER INSTALLATION (with cooktop installed above)

### GAS COOKTOPS

36-Inch: JGC9536BD, JGC1536AD, JGC8536BD 30-Inch: JGC9430BD, JGC1430AD, JGC8430CD

### ELECTRIC COOKTOPS

36-Inch: JEC4536Y, JEC9536BD, JEC8536BD 30-Inch: JEC4530Y, JEC9530BD, JEC8430BD

MODE	L #	JJW2	430W 430W 330W	JJW2427W JJW2327W					
		in	cm	in	cm				
Α	Width of cabinet (min.)	30	76.2	27	68.6				
В	Width of cutout (recommended)	281/2	72.4	25½	64.8				
С	Oven trim overlap	5⁄8	1.6	5⁄8	1.6				
D	Bottom of countertop to floor	<b>34</b> 1/2	87.6	<b>34</b> 1/2	87.6				
E	Bottom of countertop to bottom of cutout Induction cooktop combination	307⁄8	78.4	307⁄8	78.4				
	Gas cooktop combination	297/8	75.9	297/8	75.9				
	Electric cooktop combination	297/8	75.9	29%	75.9				
F	Height of cutout (recommended)	27 <sup>3</sup> /4	70.5	27 <sup>3</sup> /4	70.5				
6	Bottom of cutout to floor Induction cooktop combination	35⁄8	9.2	35⁄8	9.2				
G	Gas cooktop combination	45⁄8	11.7	45⁄8	11.7				
	Electric cooktop combination	45⁄8	11.7	45⁄8	11.7				
Н	Depth of cabinet (min.)	24	61.0	24	61.0				
е	Recommended junction box location								
g	Recommended gas supply line location for gas cooktop								

**NOTE:** For under counter installation, the junction box should be located in the adjacent right or left cabinet. Drill a 1" (2.5 cm) minimum diameter hole in an upper corner of the side wall for access to the junction box.

### CABINET REQUIREMENTS

**NOTE:** When using under counter installation, check cabinet manufacturer's specifications to verify fit.



## JENN-AIR® DETAILED PLANNING DIMENSIONS

VENTILATION SELECTION CHART - COOKTOPS

	PRO-STYLE™ HOODS			EURO-STYLE EURO-S ISLAND-MOUNT HOODS WALL-MOUN						PERIMETRIC HOOD	C OILED BRONZE WALL-MOUNT HOODS		EURO-STYLE TELESCOPING DOWNDRAFT SYSTEMS		G CUSTOM HOOD LINERS	OVER-THE- RANGE MICROWAVE OVENS	
MODEL #	JXW9048WP	JXW9036WP JXU9136WP		JXI8042WS	JXI8036WS	JXW8036WS JXW8836WS	JXW8030WS	JXI5036WS	JXW5036WS	JXW5030WS	JXP5032WS	JXW6036WR	JXW6030WR	JXD7036YS	JXD7030YS	UXL6048YSSA UXL6036YSSA	JMV9186W JMV8208W
INDUCTION COOKTOPS		1	1		1	1	1	1		1	1		1				
36-INCH																	
JIC4536X – 5 Elements			_	*	*	*	_	*	*	_	*		_	*	_	*	
30-INCH										1							
JIC4430X – 4 Elements					*	*	*	*	*	*	*			*	*	*	
CONVENTIONAL GAS COO	KTOPS				1					1							
36-INCH (less than 60,000	BTU total)																
JGC9536BD – 5 Burners			_	*	*	*	_	*	*	_	*	*	_	*	_	*	
JGC1536AD – 5 Burners	•		_	*	*	*	_	*	*	_	*		_	*	_	*	
JGC8536BD – 5 Burners			_	*	*	*	_	*	*	_	*		_	*	_	*	
30-INCH (less than 60,000	BTU total)								-								
JGC9430BD – 4 Burners					*	*	*	*	*	*	*	*	*	*	*	*	
JGC1430AD – 4 Burners	•	-	-		*	*	*	*	*	*	*			*	*	*	
JGC8430CD – 4 Burners		-	-		*	*	*	*	*	*	*			*	*	*	
CONVENTIONAL ELECTRIC	COOKTOPS																
36-INCH																	
JEC4536Y – 5 Elements			_	*	*	*	—	*	*	—	*		_	*	_	*	
JEC9536BD – 5 Elements			_	*	*	*	—	*	*	_	*	*	—	*	_	*	
JEC8536BD – 5 Elements			_	*	*	*	_	*	*	_	*		-	*	_	*	
30-INCH																	
JEC4530Y – 5 Elements	•	•			*	*	*	*	*	*	*	•		*	*	*	•
JEC9530BD – 5 Elements		•	-	•	*	*	*	*	*	*	*	*	*	*	*	*	
JEC8430BD – 4 Elements	-			•	*	*	*	*	*	*	*	•		*	*	*	•

A. Custom hood liners can be used with any of the following blower motors: UXB1200DYS, UXB0600DYS, UXI1200DYS or UXI0600DYS.





\_\_\_\_\_

4 of 4

Product dimension, cutout and installation specifications are provided for planning purposes only. Before installing any product, be sure to verify cutout dimensions and electrical/gas connections as actual product dimensions may vary.