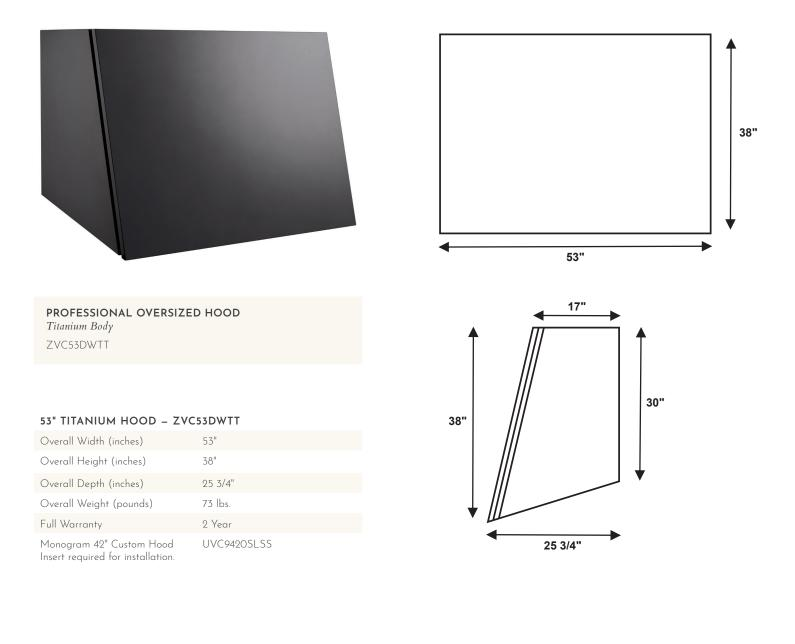
### **PROFESSIONAL HOODS**

# MONOGRAM DESIGNER COLLECTION

A RICHARD T. ANUSZKIEWICZ



### CONTACT FIRSTBUILD.COM/INVENTIONS/MONOGRAM-HOOD-DUCT-COVER/

TO PURCHASE A HOOD DUCT COVER TO PAIR WITH YOUR MONOGRAM HOOD.

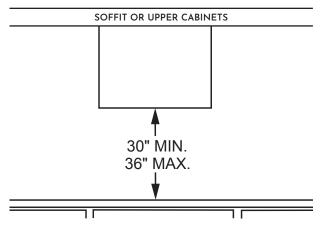
## **PROFESSIONAL HOODS INSTALLATION**



RICHARD T. ANUSZKIEWICZ

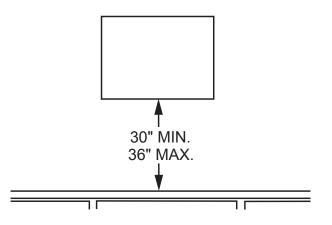
This hood is designed to be installed onto a wall. Install this hood 30" minimum to 36" maximum above the cooking surface. **NOTE**: Clearances may vary due to type of cooking product and local codes. Check with local inspectors to be sure standard is applicable.

#### TOP VENT INSTALLATION



In this installation, the ductwork running from the top of the hood will be concealed in the soffit or upper cabinetry.

#### BACK VENT INSTALLATION



In this installation, the ductwork running from the back of the hood goes directly into the wall.