

## SOPS60TC 24" Built-In Stainless Steel Oven

# Porter & Charles 2016 SPECIFICATION SHEET

### SOPS60TC

### 24" Built-In Stainless Steel Oven

Let your kitchen be your showpiece! Designed to blend perfectly with all other appliances to enhance the appearance of any kitchen. A function to suit any cooking need thoughtfully designed to make cooking more enjoyable and efficient, and provide delectable results meal after meal.



#### **OVEN ACCESSORIES**

- Grill/roasting pan
- Baking sheet
- 2 chrome oven racks
- Telescopic rails
- Optional: LIE-7427640 Silver cabinet base air ventilation grill

#### **ELECTRICAL REQUIREMENTS**

- 208/240 Volt, 60Hz, 20 amp, 3220W
- Supplied with a 5ft long electrical cable and must be hard wired

#### **OVEN FEATURES**

- 65 litre (2.29 cu. ft.) interior capacity
- 10 cooking functions including True Fan convection
- Retractable control knobs with touch control panel
- Double glazed down fold removable door with removable glass pane
- Fully automatic digital clock and timer
- Digital display with easy to use retractable control knobs
- Cooking Duration Feature and End Time cooking control
- · Black enamel interior for easy cleaning
- 5 rack positions
- Child safety lock
- Bright interior light

#### **OVEN DIMENSIONS**

D: 22<sup>3/8</sup>" • W: 23<sup>7/16</sup>" • H: 23<sup>1/4</sup>

D: 569 mm • W: 595 mm • H: 591 mm

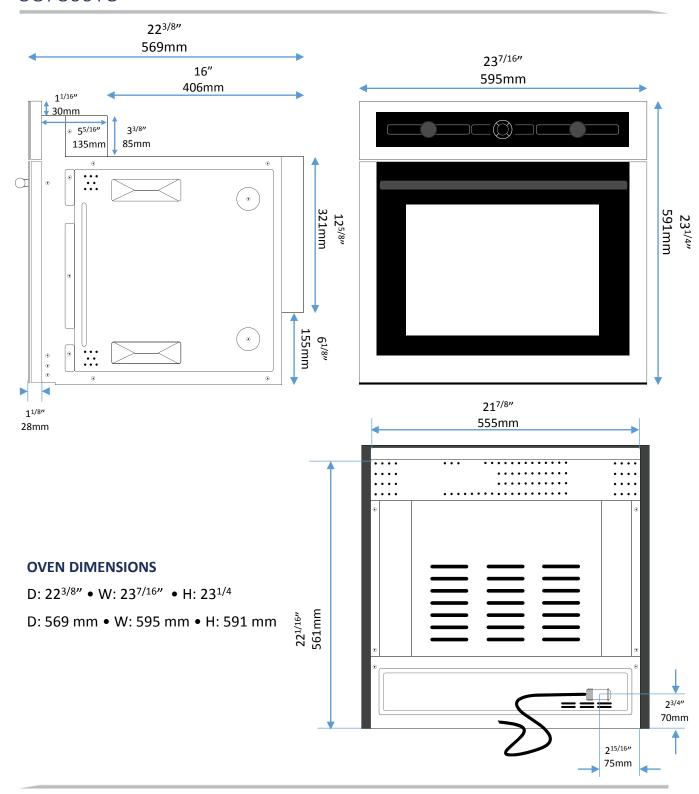
#### **CUT-OUT DIMENSIONS**

D: min. 22<sup>1/4</sup>" x W: min.22<sup>1/16</sup>" x H: 23"

D: min 565mm x W: min.560mm x H: 585mm

## **SPECIFICATIONS**

## SOPS60TC



#### **OVEN DIMENSIONS**

- D: 22<sup>3/8</sup>" x W: 23<sup>7/16</sup>" x H: 23<sup>1/4</sup>"
- D: 569 mm x W: 595 mm x H: 591 mm

#### **CUT-OUT DIMENSIONS**

D: min. 22<sup>1/4</sup>" x W: min.22<sup>1/16</sup>" x H: 23"

Air Flow 31 in.2

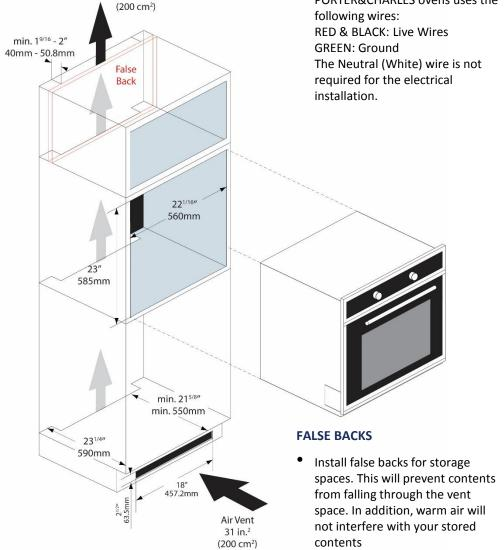
D: min 565mm x W: min.560mm x H: 585mm

#### **ELECTRICAL REQUIREMENTS**

220 / 240 Volt, 60Hz, 20 AMP, 3220W

#### \*IMPORTANT\*

- PORTER&CHARLES ovens are supplied with a 5' long electrical cable and must be hard wired to the electrical supply
- PORTER&CHARLES ovens uses the following wires: **RED & BLACK: Live Wires GREEN: Ground** The Neutral (White) wire is not required for the electrical installation.

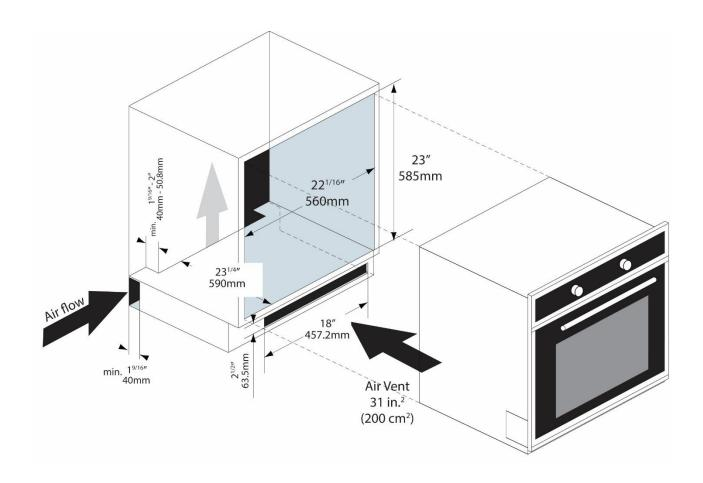


## **SPECIFICATIONS**

## SOPS60TC

#### AIR FLOW REQUIREMENTS

- If the oven is being placed under the counter, there must be a minimum gap of 19/16" (4cm) cut out of the shelf behind the oven to allow air to flow freely.
- If sufficient air flow is not provided, the life of the appliance will be shortened.
- Cut-out in the toe kick is recommended.
- Bottom vent grill (7427640) available.



## Porter & Charles



Porter & Charles Appliances are designed and manufactured to the highest standards. Each appliance is covered by a comprehensive 2-year parts and labour warranty.

Refer to product warranty policy for complete terms and conditions.

#### FOR PARTS AND SERVICE

Euro-Parts & Service 39822 Belgrave Road, Belgrave, ON. NOG 1E0 1 800 678 8352 (Canada) • 1 800 561 4614 (U.S.)

www.euro-parts.ca • parts@euro-parts.ca • service@euro-parts.ca

Porter & Charles appliances are imported and distributed in North America by Euro-Line Appliances Inc. For more information, please visit one of our showrooms or

www.euro-line-appliances.com / www.elawest.com

#### EURO-LINE APPLIANCES INC.

871 Cranberry Court Oakville, ON L6L 6J7 Canada 905 829 3980 1 800 421 6332

<u>marketing@euro-line-appliances.com</u>

#### EURO-LINE APPLIANCES WEST INC.

2912 West 4th Avenue Vancouver, BC V6K 1R2 Canada 604 235 3980 1 855 ELA WEST (352 9378)

<u>nfo@elawest.com</u>





