DV25B6800EW

4.0 cu. ft. 24" Front-Load Electric Dryer (Vented)



Signature Features

Smart Care

Troubleshoot with your smartphone. Perform a quick diagnosis of your washer and dryer right from your smartphone.*

Sensor Dry

Automatically adjusts drying time by sensing moisture so your clothes don't over-or-under dry.

12 Drying Cycles

Multiple cycles for better drying include: Normal, Heavy Duty, Towels, Permanent Press, Active Wear, Delicates, Wool, Sanitize, Time Dry, Air Fluff, Quick Dry, Wrinkle Release.

Available Colour

White



Smart Care



SAMSUNG

Features

- Smart Care™ •
- Sensor Dry
- 12 Preset Drying Cycles
- 8 Options
- Stainless Steel Drum •
- 5 Temperature Settings (vented)
- 5 Timed Dry Settings (vented)
- 4-Way Venting (vented)
- Dryer Drum Light
- Reversible See-Through Door

Convenience

- Child Lock
- Filter Check Indicator

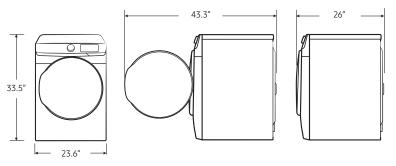


DV25B6800EW

SAMSUNG

4.0 cu. ft. 24" Front-Load Electric Dryer (Vented)

Dimensions

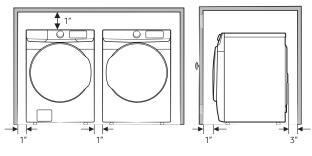


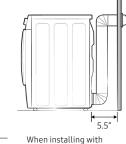
Installation Specifications

If the washer and dryer are installed together or the dryer alone, the closet front must have two unobstructed air openings for a combined minimum total area of 72 in² (see stacked build below). Your washer alone does not require a specific air opening.

1. Alcove or closet installation

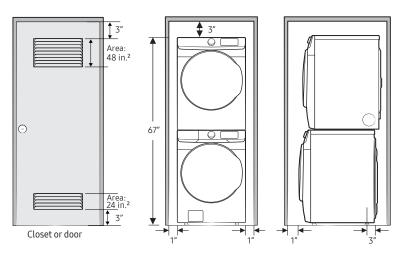
MINIMUM CLEARANCES FOR CLOSET AND ALCOVE INSTALLATIONS:





When installing with matching dryer, if the exhaust duct is installed at the rear of the dryer, the rear must have at least 5.5 inch clearance.

2. With stacked washer and dryer



4.0 cu. ft. Capacity IEC

4-Way Venting

12 Preset Dry Cycles:

Normal, Heavy Duty, Towels, Permanent Press, Active Wear, Delicates, Wool, Sanitize (vented), Time Dry, Air Fluff, Quick Dry, Wrinkle Release.

8 Options:

Mixed Load Bell, Wrinkle Prevent, My Cycle, Adjust Time, Sound, Child Lock, Smart Care, Drum Light

5 Temperature Settings (vented):

High, Medium, Medium Low, Low, Extra Low

5 Dry Levels:

Very Dry, More Dry, Normal Dry, Less Dry, Damp Dry

Warranty

One (1) Year Labour

Stacking Kit

Included with the compact dryer SK-DH UPC Code: 887276151052

Electrical Requirement	240V/60Hz (may operate in 208V with longer drying time)	
Max Wattage	2500 W	
Stacking Kit	Included in dryer package	
Power Cord Length	59"	

Product Dimensions & Weight (WxHxD)

Dimensions: 23 ³¹/₅₀" x 33 ¹/₂" x 26" Weight: 88 lbs (40 kg) - Vented

Shipping Dimensions & Weight (WxHxD)

Dimensions: 26 ¼″ x 35″ x 27 ½″ Weight: 99 lbs (45 kg)

Vented Dryer	Model #	UPC Code
Colour: White	DV25B6800EW/AC	887276665160
Heat Pump Dryer	Model #	UPC Code
Colour: White	DV25B6800HW/AC	887276665177
Matching Washer	Model #	UPC Code
Colour: White	WW25B6800AW/AC	887276650302

Actual colour may vary. Design, specifications and colour availability are subject to change without notice. Non-metric weights and measurements are approximate. © 2022 Samsung Electronics Canada Inc. All rights reserved. Samsung is a registered trademark of Samsung Electronics Co., Ltd., used with permission.