DV22K6800EW

Samsung 24" Front-Load Electric Dryer

4.0 cu. ft. Capacity DOE

Features

- Smart Care
- Sensor Dry
- 12 Preset Drying Cycles
- 8 Options
- Stainless Steel Drum
- 5 Temperature Settings
- 5 Timed Dry Settings
- 4-Way Venting
- Dryer Drum Light
- Reversible See-Through Door

Convenience

- Child Lock
- Filter Check Indicator





Optional Stacking Kit: SK-DH



Smart Care



Sensor Dry

Available Color:

White

Signature Features

SMART CARE

- Troubleshoot with your smartphone.
- Perform a quick diagnosis of your washer and dryer right from your smartphone.¹

SENSOR DRY

• Automatically adjusts drying time by sensing moisture so your clothes don't over- or under-dry.

12 DRYING CYCLES

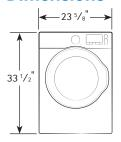
Multiple cycles for better drying include:
 Normal Heavy Duty Towels
 Permanent Press Active Wear Delicates
 Wool Sanitize Time Dry
 Air Fluff Quick Dry Wrinkle Release

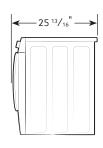
¹ Samsung Smart Washer/Dryer app is available on Google Play and iTunes. Please check app for compatibility with your smartphone before downloading.

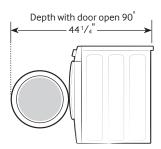
DV22K6800EW

Samsung 24" Front-Load Electric Dryer

Dimensions





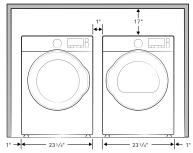


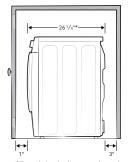
Installation Specifications

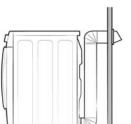
If the washer and dryer are installed together or the dryer alone, the closet front must have two unobstructed air openings for a combined minimum total area of 72 in.² (see stacked build below). Your washer alone does not require a specific air opening.

1. Alcove or closet installation

MINIMUM CLEARANCES FOR CLOSET AND ALCOVE



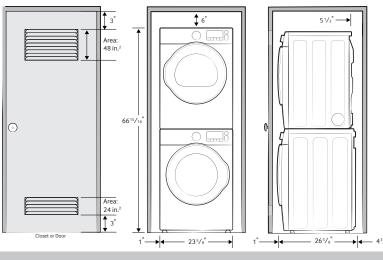




*Depth including washer clearance

If the exhaust duct is installed at the rear of the dryer, the rear must have at least 5 ½ inch clearance.

2. With stacked washer and dryer



4.0 cu. ft. Capacity DOE

4-Way Venting

12 Preset Dry Cycles:

Normal, Heavy Duty, Towels, Permanent Press, Active Wear, Delicates, Wool, Sanitize, Time Dry, Air Fluff, Quick Dry, Wrinkle Release

8 Options:

Mixed Load Bell, Wrinkle Prevent, My Cycle, Adjust Time, Sound, Child Lock, Smart Care, Drum Light

5 Temperature Settings:

High, Medium, Medium Low, Low, Extra Low

5 Dry Levels:

Very Dry, More Dry, Normal Dry, Less Dry, Damp Dry

Warranty

One (1) Year Parts and Labor One (1) Year Control Board

Product Dimensions & Weight (WxHxD)

Dimensions: $23^{5}/_{8}$ " x $33^{1}/_{2}$ " x $25^{13}/_{16}$ "

Weight: 88 lbs

Shipping Dimensions & Weight (WxHxD)

Dimensions: 26 1/4" x 35" x 27 1/2"

Weight: 93 lbs

Electric Model # UPC Code
White DV22K6800EW 887276124537

Matching Washer

White WW22K6800AW 887276126876

Optional Stacking Kit

Sold separately SK-DH 887276151052

Optional Side Vent Kit

Sold separately DV-2A/XAA 887276146416