# WF45M5500AZ

## SAMSUNG

## Samsung Front-Load Washer

4.5 cu. ft. Capacity DOE



### **Signature Features**

### Steam Wash

• Uses the power of steam to remove stains without pretreatment.


### VRT Plus<sup>™</sup> Technology

• Reduces vibration 40% more than standard VRT<sup>™</sup> for quiet washing.\* \*Based on Owens Corning sounds power testing.

### 4.5 cu. ft. Capacity

• Fewer washes, less time in the laundry room.

## **Available Colors**





VRT Plus™ Technology



4.5 cu. ft. Capacity

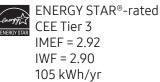
## Features

- Steam Wash
- VRT Plus<sup>™</sup> Technology
- 4.5 cu. ft. Capacity
- Self Clean+
- Smart Care
- Diamond Drum Design
- 1300 RPM Maximum Spin Speed
- Direct Drive Motor
- 10 Preset Wash Cycles
- 10 Options
- Internal Water Heater
- Crystal Blue Door
- Ice Blue LED Display
- 24-hrs. Delay End

## Convenience

- Child Lock
- Delay End
- 5 Temperature Settings
- 4 Spin Settings
- 3 Soil Settings
- Dispenser Trays: Main Wash, Softener, Bleach

## Rating



# WF45M5500AZ

## SAMSUNG

Samsung Front-Load Washer

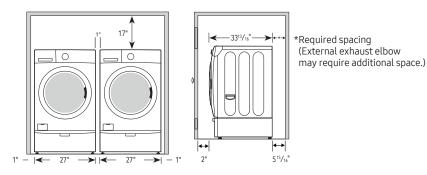
4.5 cu. ft. Capacity DOE

## Installation Specifications

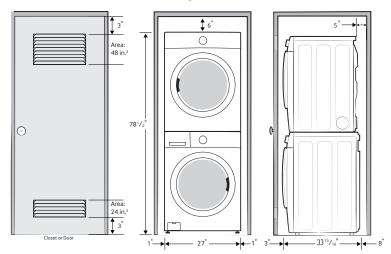
If the washer and dryer are installed together or the dryer alone, the closet front must have two unobstructed air openings for a combined minimum total area of 72-inch.<sup>2</sup> (see stacked build below). Your washer alone does not require a specific air opening.

### 1. Alcove or closet installation

Minimum Clearance for Closet and Alcove Installations:

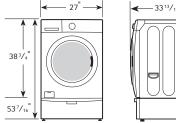


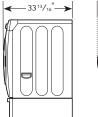
### 2. With stacked washer and dryer

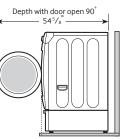


## Dimensions

Required Dimensions for Installation with Pedestal:







#### 10 Preset Wash Cycles:

Normal, Heavy Duty, Permanent Press, Sanitize, Allergen, Bedding, Deep Steam, Delicates, Quick Wash, Rinse and Spin

### 10 Options:

Steam, Self Clean+, Delay End, My Cycle, Extra Rinse, Extra Spin, Sound, Spin Only, Child Lock, Smart Care

**5 Temperature Settings:** Extra Hot, Hot, Warm, Cool, Cold

4 Spin Settings: High, Medium, Low, No Spin

**3 Soil Settings:** Heavy, Normal, Light

**Dispenser Trays:** Main Wash, Softener, Bleach

### Warranty

One (1) Year Parts and Labor Three (3) Years Stainless Steel Drum (Part Only) Ten (10) Years Direct Drive Motor (Part Only)

### Product Dimensions & Weight (WxHxD)

Dimensions: 27" x 38<sup>3</sup>/<sub>4</sub>" x 33<sup>13</sup>/<sub>16</sub>" Weight: 218.3 lbs

### Shipping Dimensions & Weight (WxHxD)

Dimensions: 29<sup>3</sup>/<sub>8</sub>" x 41<sup>5</sup>/<sub>8</sub>" x 35<sup>1</sup>/<sub>4</sub>" Weight: 225 lbs

Color	Model #	UPC Code
Azure Blue	WF45M5500AZ	887276201634
Platinum	WF45M5500AP	887276195353
White	WF45M5500AW	887276195360

#### Matching Dryer (Electric/Gas)

Flatening Diver (Electric, 605)			
Azure Blue	DVE45M5500Z	887276202464	
Platinum	DVE45M5500P	887276197135	
White	DVE45M5500W	887276197159	
Azure Blue	DVG45M5500Z	887276202341	
Platinum	DVG45M5500P	887276197166	
White	DVG45M5500W	887276197173	

Actual color may vary. Design, specifications, and color availability are subject to change without notice. Non-metric weights and measurements are approximate.

©2017 Samsung Electronics America, Inc. 85 Challenger Road, Ridgefield Park, NJ 07660. Tel: 800-SAMSUNG. samsung.com. Samsung is a registered trademark of Samsung Electronics Co., Ltd.