## WF457ARGSGR

## Samsung Front-Load Washer

## 4.5 cu. ft. Capacity DOE

#### **Features**

- 8" Touch Screen LCD
- Smart Control
- Smart Care
- SpeedSpray™ Technology
- VRT Plus<sup>™</sup> Technology
- PowerFoam™
- Eco Cold Wash
- Steam Washing
- Smart Grid Ready
- Diamond Drum<sup>™</sup> Design
- PureCycle™ (Tub Clean)
- Direct Drive Motor
- 1300 rpm Maximum Spin Speed
- Internal Water Heater
- 21 Preset Wash Cycles
- 13 Options
- Garment+

#### Convenience

- Child Lock
- End-of-Cycle Signal (On/Off)
- Delay Start Up to 24 Hours
- Dispenser Trays: Prewash, Main Wash, Softener, Bleach

90 kWh/yr

Drum Light



ENERGY STAR® rated: Rated CEE Tier 3: Most Efficient MEF=3.42 WCF=2.68





Ranked "Highest in Customer Satisfaction with Clothes Washers" by J.D. Power and Associates.

(4 Consecutive Years)





8" Touch Screen LCD



**Smart Control** 

#### **Available Colors:**



Onyx (shown)



## **Signature Features**

#### 8" TOUCH SCREEN LCD

 A faster, easier way to control washer functions. A simple Touch Screen LCD makes it easier to select washer options, and the Smart Control app allows you to remotely control your washer.\*

#### **SMART CONTROL**

- This innovative smartphone app lets you remotely start your washer and select the cycle, time and water temperature from anywhere within a wireless network.\*
- \*App Available on Google Play and iTunes App Store. Available for iPhone 4/4S and Galaxy Series smartphones and Galaxy Note.

#### SPEEDSPRAY™

• A cleansing jet shoots water and detergent, and a rinsing jet shoots clean water rapidly, reducing washing time – by up to 15 minutes.

**SAMSUNG** 

WF457ARGSGR.indd 1 6/11/13 11:40 AM

# WF457ARGSGR

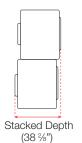
## Samsung Front-Load Washer

## **Installing Options**









## **Installing Your Washer**

#### 1. Alcove or closet installation

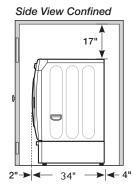
## Minimum clearances for closets and alcove:

Sides - 1 In.(2.5 cm) Top - 17 In.(43.2 cm) Rear - 4 In. (10.2 cm) Closet Front - 2 In. (5.1 cm)

If the washer and dryer are installed together, the closet front must have at least a 72 in² (465cm²) unobstructed air opening. Your washer alone does not require a specific air opening.

#### Recessed Area

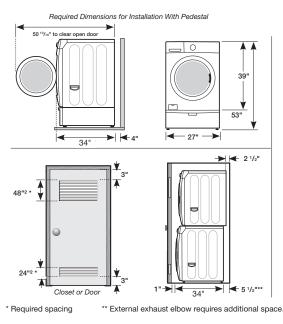


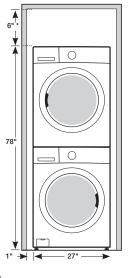


Required Dimensions for Installation With Stacking Kit

#### **Dimensions**

#### 2. With optional pedestal base or stacking kit





4.5 cu. ft. Capacity DOE

#### 21 Preset Wash Cycles:

Eco Cold Wash, Normal, Heavy Duty, Permanent Press, Sanitize, Bedding PLUS, Deep Steam, Stain Away, Active Wear, Delicates/Hand Wash, Wool, Quick Wash, Rinse and Spin, 6 Specialty Cycles, Spin Only

### 13 Options:

Steam, PureCycle,™ Delay Start – Up to 24 Hours, My Cycle, Prewash, Extra Rinse, Extended Spin, Signal On/Off Button, Smart Control, Smart Care Child Lock, Garment+, Drum Light

#### 5 Temperature Settings:

Extra Hot/Cold, Hot/Cold, Eco Warm/Cold, Warm/Cold, Cold/Tap Cold

#### 5 Spin Settings:

Extra High, High, Medium, Low, No Spin

#### 5 Soil Settings:

Heavy, ▲, Normal, ▼, Light

#### 5 Signal Level Settings:

Levels 1, 2, 3, 4 and Mute

#### Dispenser Trays:

Prewash, Main Wash, Softener, Bleach

#### Warranty

One (1) Year Parts and Labor Two (2) Years Control Board Three (3) Years Stainless Steel Drum Ten (10) Years Direct Drive Motor

## Product Dimensions & Weight (WxHxD)

Dimensions: 27" x 39" x 34"

Weight: 231.3 lbs

### Shipping Dimensions & Weight (WxHxD)

Dimensions:  $29^{3}/_{8}$ " x  $41^{3}/_{4}$ " x  $35^{1}/_{4}$ "

Weight: 242.3 lbs

Color	Model#	UPC Code
White	WF457ARGSWR	036725570832
Onyx	WF457ARGSGR	036725570566

#### Matching Dryer (Electric/Gas)

White	DV457EVGSWR	036725570849
White	DV457GVGSWR	036725570856
Onyx	DV457EVGSGR	036725570573
Onyx	DV457GVGSGR	036725570788

#### SAMSUNG

Actual color may vary. Design, specifications, and color availability are subject to change without notice. Non-metric weights and measurements are approximate.

Samsung received the highest numerical score for clothes washers (2009-2012) and dryers (2008-2012) in the proprietary J.D. Power and Associates Laundry Appliance Studies.SM 2012 study based on 9,339 total responses measuring 12 brands, and measures opinions of consumers about their washer and dryer obtained new in the past 24 months. Proprietary study results are based on experiences and perceptions of consumers surveyed in January-February 2012. Your experiences may vary. Visit jdpower.com.

©2013 Samsung Electronics America, Inc. 85 Challenger Road, Ridgefield Park, NJ 07660. Tel: 800-SAMSUNG. samsung.com. Samsung is a registered trademark of Samsung Electronics Co. Ltd.

WF457ARGSGR.indd 2 6/11/13 11:40 AM