DV42H5200GP

Samsung Front-Load Gas Dryer

7.5 cu. ft. Capacity DOE

Features

- Steam Drying Technology:
 - Steam Refresh
 - Steam Wrinkle Away
- Smart Care
- 11 Preset Drying Cycles
- 10 Options
- 4 Temperature Settings
- 3-Way Venting
- Sensor Dry Detects Moisture and Adjusts Drying Time
- Dryer Drum Light
- Reversible See-Through Door

Convenience

- Child Lock
- My Cycle Option
- Lint Filter Indicator





Steam Dry



Smart Care

Available Colors:



Platinum



Signature Features

STEAM DRY

- Steam away wrinkles.
- Helps remove odors and freshen clothes.
- Spend less time ironing.
- Fewer trips to the dry cleaner.

SMART CARE

- Troubleshoot with your smartphone.
- Perform a quick diagnosis of your washer and dryer right from your smartphone.*
- *Available for iPhone 4/4S/5/5S and Galaxy S1/S2/S3/S4 NOTE/NOTE2.

SENSOR DRY

 Automatically adjusts drying time by sensing moisture so your clothes don't over or under dry.



Ranked "Highest in Customer Satisfaction with Clothes Dryers" by J.D. Power and Associates.

(5 Consecutive Years)

DV42H5200GP

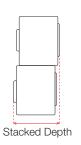
Samsung Front-Load Gas Dryer

Installing Options









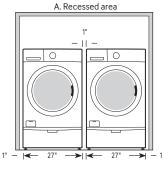
Installing Your Dryer

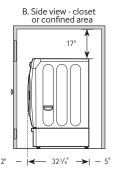
1. Alcove or closet installation

MINIMUM CLEARANCES FOR CLOSET AND ALCOVE INSTALLATIONS:

Sides -1" Rear $-5^{7}/8$ " Top -17" Closet Front -2"

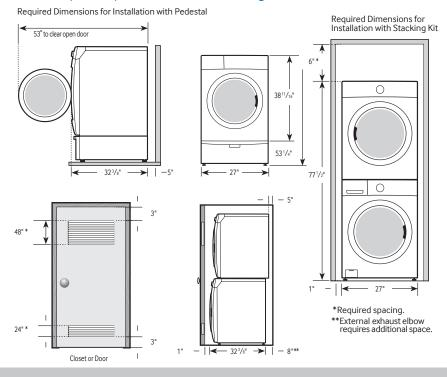
If the washer and dryer are installed together, the closet front must have at least a 72" unobstructed air opening. Your washer alone does not require a specific air opening.





Dimensions

2. With optional pedestal base or stacking kit



7.5 cu. ft. Capacity DOE

3-Way Venting

11 Preset Dry Cycles:

Steam Refresh, Steam Wrinkle Away, Normal, Heavy Duty, Permanent Press, Bedding, Delicates, Sanitize, Time Dry, Air Fluff, Quick Dry

10 Options:

Mixed Load Bell, Wrinkle Prevent, Anti Static, Small Load Care, My Cycle, Adjust Time, Sound, Child Lock, Smart Care, Drum Light

4 Temperature Settings:

High, Medium, Low, Extra Low

4 Dry Levels:

Very Dry, More Dry, Normal Dry, Damp Dry

2 Signal Level Settings:

On/Off

Warranty

One (1) Year Parts and Labor Two (2) Years Control Board Three (3) Years Stainless Steel Drum Ten (10) Years Direct Drive Motor

Product Dimensions & Weight (WxHxD)

Dimensions: $27'' \times 38^{11}/_{16}'' \times 32^{3}/_{8}''$

Weight: 126 lbs

Shipping Dimensions & Weight (WxHxD)

Dimensions: $29^{1}/_{4}$ " x $42^{1}/_{4}$ " x $33^{1}/_{2}$ "

Weight: 134 lbs

Gas	Model#	UPC Code
Platinum	DV42H5200GP	887276963235
White	DV42H5200GW	887276963242
		11000

 Electric
 Model #
 UPC Code

 Platinum
 DV42H5200EP
 887276963204

 White
 DV42H5200EW
 887276963211

Matching Washer

Platinum WF42H5200AP 887276963082 White WF42H5200AW 887276962993

Actual color may vary. Design, specifications, and color availability are subject to change without notice. Non-metric weights and measurements are approximate.