
CEM305TB 30-INCH ELECTRIC COOKTOP MASTERPIECE® SERIES







FEATURES & BENEFITS

- ★ Dual zone bridge element accommodates oblong cookware and multiple diameter sizes
 - Triple zone center element allows you to match element size to various sized cookware
 - Variable 9-stage power setting offers a range of power from high heat to simmer
 - Cooktop indicates when elements are still hot
 - Heavy-duty stainless steel metal knobs provide precise control

ACCESSORIES (OPTIONAL)



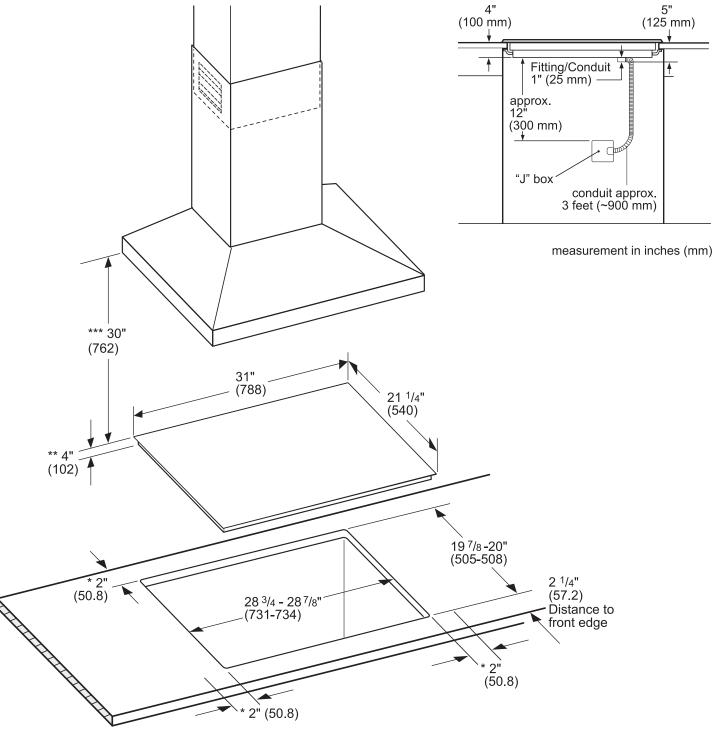
CHEFSPAN08 10" Stainless Steel Pan

GENERAL PROPERTIES	
Controls	Metal Knobs
ELEMENT PERFORMANCE	
Power of Front Left Heating Element	1,700 W
Power of Back Left Heating Element	1,700 / 700 W
Power of Bridge Element	4,000 W
Power of Center Heating Element	3,080 / 2,200 / 1,050 W
Power of Back Right Heating Element	N/A
Power of Front Right Heating Element	1,200 W
ELEMENT SIZE	
Dimension of Front Left Heating Element	7"
Dimension of Back Left Heating Element	7", 5"
Dimension of Center Heating Element	11", 8", 6"
Dimension of Back Right Heating Element	N/A
Dimension of Front Right Heating Element	6"
TECHNICAL DETAILS	
Watts (W)	8,200 W
Circuit Breaker (A)	40 / 30 A
Volts (V)	240 / 208 V
Frequency (Hz)	60 Hz
Plug Type	No Plug
Conduit	38" Flexible 3-Wire
Energy Source	Electric
DIMENSIONS & WEIGHT	
Overall Appliance Dimensions (HxWxD) (in)	7/16 " +3 15/16 " x 31" x 21 1/4 "
Required Cutout Size (HxWxD) (in)	3 15/16 " × 28 3/4 " × 19 7/8 "
Minimum Distance From Counter Front (in)	2 1/4"
Minimum Distance From Rear Wall (in)	2 3/4"
Net Weight (lbs)	31 lbs
WARRANTY	
Limited Warranty, Entire Appliance, Parts and Labor	2 Year

CEM305TB 30-INCH ELECTRIC COOKTOP **MASTERPIECE® SERIES**



30-INCH ELECTRIC COOKTOP AND CUTOUT DIMENSIONS



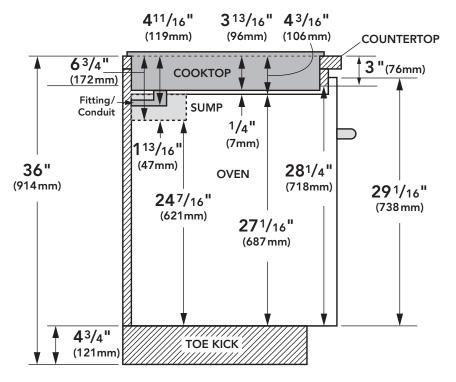
- Minimum distance from the cooktop cut-out to the wall *
- **
- Maximum recessed depth Minimum distance between the surface of the cooktop *** and the underside of the exhaust hood.

Measurements in inches (mm in brackets)

CEM305TB 30-INCH ELECTRIC COOKTOP MASTERPIECE® SERIES



INSTALLATION ABOVE A THERMADOR BUILT-IN OVEN

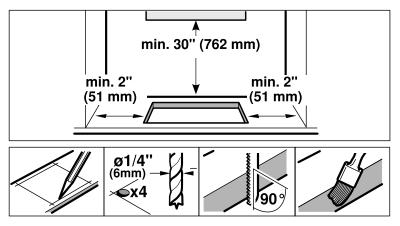


Note: Dimensions based on standard countertop height (36" with $4^{3}/4$ " toe kick including base plate).

The built-in oven can be installed below the electric cooktop as long as there is no contact between the bottom of the cooktop and the top of the oven.

Sump applies to 30-inch Wall Ovens only.

COUNTERTOP REQUIREMENTS



These warranties give you specific legal rights and you may have other rights that vary from state to state. Full warranty and limited warranty from date of installation. For complete warranty details, refer to your Use & Care manual, or ask your dealer.

Specifications are for planning purposes only. Refer to installation instructions and consult your countertop supplier prior to making counter opening. Consult with a heating and ventilation engineer for your specific ventilation requirements. For the most detailed information, refer to installation instructions accompanying product or write to Thermador indicating the model number. Specifications are correct at time of printing. Thermador reserves the right to change product specifications or design without notice. Some models are certified for use in Canada. Thermador is not responsible for products that are transported from the U.S. for use in Canada.

1 800 735 4328 | USA THERMADOR.COM | CANADA THERMADOR.CA | ©2017 BSH HOME APPLIANCES CORPORATION. ALL RIGHTS RESERVED.