# MED301JS 30-INCH SINGLE BUILT-IN OVEN MASTERPIECE® SERIES





### **FEATURES & BENEFITS**

- ★ SoftClose<sup>®</sup> door ensures ultra smooth closing of the oven door
- ★ Fastest preheat in the luxury segment
- ★ Superfast 2-hour self clean mode-fastest on the market
  - 2 Full Access® telescopic racks
  - No preheat Speed Convection mode

#### **ACCESSORIES (OPTIONAL)**



TLSCPRCK30 30-Inch Oven Telescopic Rack

### **GENERAL PROPERTIES**

### Modes

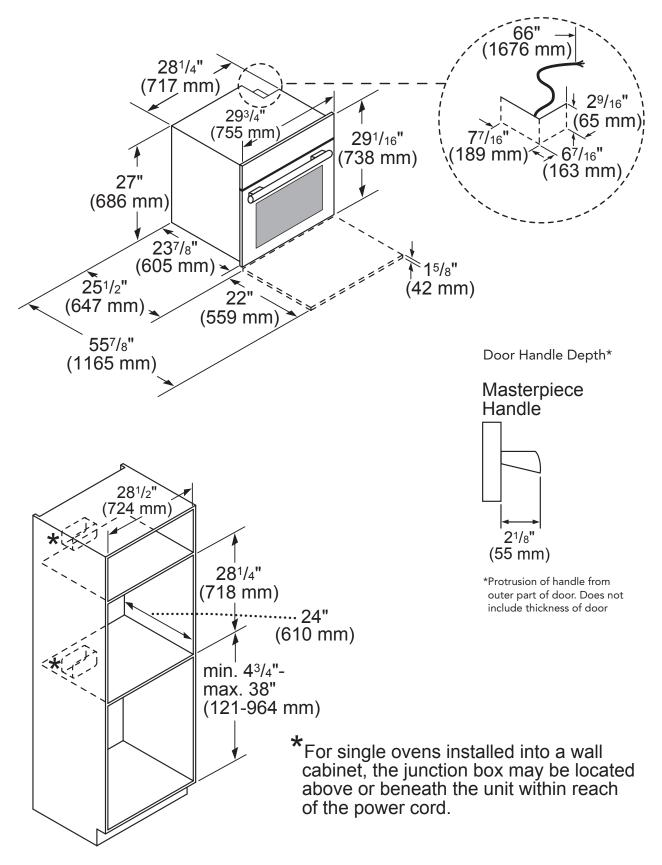
(18) Bake, Roast, True Convection, Convection Bake, Convection Roast, No Preheat Speed Convection, Warm, EasyCook<sup>®</sup>, Broil, Convection Broil, Pizza, Proof, Dehydrate, Cook Control<sup>™</sup> Cook Control<sup>™</sup> Probe, Self Clean, Sabbath, Favorites, Fast Preheat

Cleaning Type	Self Clean
Telescopic Rack(s)	2
Illumination Type	Halogen with SoftLight Function
Interior Lights	3
OVEN PERFORMANCE	
Bake Element Wattages	2,000 W
Broil Element Wattages	3,600 W
Convection Element Wattages	2,000 W
TECHNICAL DETAILS	
Watts (W)	7,300 W
Circuit Breaker (A)	30 A
Volts (V)	240 / 208 V
Frequency (Hz)	60 Hz
Plug Type	Fixed Connection, No Plug
Conduit	66" Flexible 4-Wire
Energy Source	Electric
DIMENSIONS & WEIGHT	
Overall Appliance Dimensions (HxWxD) (in)	29 1/16" x 29 3/4" x 23 7/8"
Required Cutout Size (HxWxD) (in)	28 <b>1/4</b> " × 28 <b>1/2</b> " × 24"
Oven Cavity Size (cu. ft.)	4.7 cu. ft.
Overall Oven Interior Dimensions (HxWxD) (in)	17 7/8" × 25" × 17 7/8"
Usable Oven Interior Dimensions (HxWxD) (in)	12 <b>3/4</b> × 22 <b>3/4</b> " × 17 <b>1/4</b> "
Net Weight (lbs)	166 lbs
ACCESSORIES (INCLUDED)	
2 Telescopic and 1 Standard Oven Rack, Temperature Probe, Broiler Pan	
WARRANTY	
Limited Warranty Parts and Labor	2 Year

# MED301JS 30-INCH SINGLE BUILT-IN OVEN MASTERPIECE® SERIES



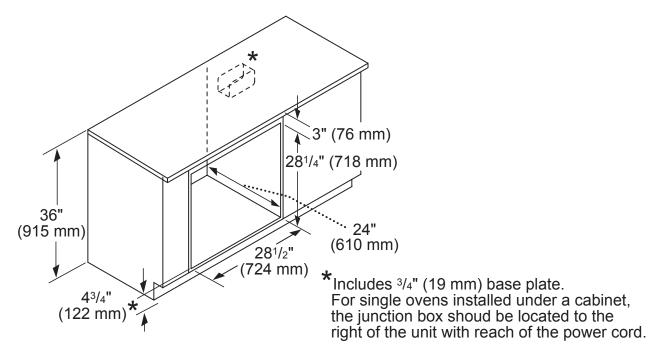
### **30-INCH SINGLE OVEN—WALL-MOUNTED**



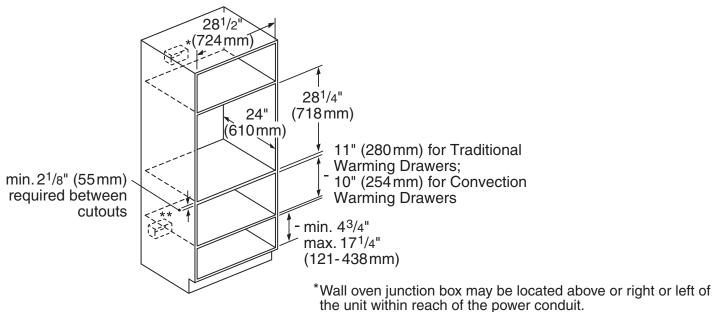
## MED301JS 30-INCH SINGLE BUILT-IN OVEN MASTERPIECE® SERIES



### **30-INCH SINGLE OVEN—UNDER-COUNTER**



#### **30-INCH SINGLE OVEN OVER WARMING DRAWER**



\*\*Electrical hook up may be located below (depending on space) or next to the drawer within the reach of the power cord.

These warranties give you specific legal rights and you may have other rights that vary from state to state. Full warranty and limited warranty from date of installation. For complete warranty details, refer to your Use & Care manual, or ask your dealer.

Specifications are for planning purposes only. Refer to installation instructions and consult your countertop supplier prior to making counter opening. Consult with a heating and ventilation engineer for your specific ventilation requirements. For the most detailed information, refer to installation instructions accompanying product or write to Thermador indicating the model number. Specifications are correct at time of printing. Thermador reserves the right to change product specifications or design without notice. Some models are certified for use in Canada. Thermador is not responsible for products that are transported from the U.S. for use in Canada.