## PH36GS 27-INCH DEPTH WALL HOOD (36-INCH WIDTH)









42-inch model PH42GS shown. 36-inch model PH36GS features 2 lights.

#### **FEATURES & BENEFITS**

- Three fan speeds
- Auto function senses heat from the cooking surface and adjusts fan speeds
- Powerfully Quiet ventilation systems
- Extended capture area ensures removal of smoke and odor
- Built-in 'Clean Filter' reminder light illuminates after 40 hours of operation
- 27" depth hood is a perfect companion to the Pro Grand Professional Range

#### **ACCESSORIES (OPTIONAL)**

25 ft. Blower Connector Cable - EXTNCB25

For use with the following Inline and Remote Blowers: VTR630D, VTR1030D, VTR1330E, VTI610D, VTI1010D

Roofplates

RFPLT600 - For use with 600 CFM Remote Blower VTR630D

RFPLT1000 - For use with 1000 CFM Remote Blower VTR1030D and 1300 CFM Blower VTR1330E

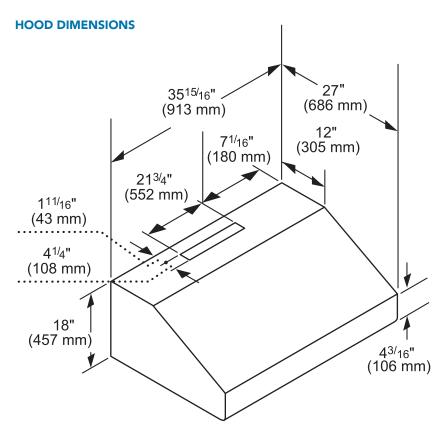
36" W Keep-Hot Shelf	KHS36QS
36" W, 6" H Stainless Steel Duct Cover	DC36US
36" W, 12" H Stainless Steel Duct Cover	DCT36US
36" W Stainless Steel Backsplash	PA36JBS
Roof Jack	RJ310
Wall Cap	WC10

GENERAL PROPERTIES	
Operating Mode	Ducted
Maximum CFM	N/A
Number of Speed Settings	3-Stage
Motor Location	Blower (Sold Separately)
Number Of Lights	2
Bulb Type	20 W - G9 Base
Total Power Of The Lamps (W)	40 W
Damper Included	Yes
Grease Filter Material	Washable Stainless Steel
Grease Filter Type	Commercial-Style Baffle
TECHNICAL DETAILS	
Watts (W)	N/A
Current (A)	15; 20 A
Volts (V)	120 V
Frequency (Hz)	60 HZ
Plug Type	120V-3 Prong
DIMENSIONS & WEIGHT	
Overall Appliance Dimensions (Width Of Canopy Included) (HxWxD) (in)	18" x 35 <b>15/<sub>16</sub></b> " x 27"
Required Distance Above Cooktop / Range Cooking Surface	30" / 30"
Diameter of Air Duct (in) Top	10"
Diameter of Air Duct (in) Back	10"
Net Weight (lbs)	80 lbs
ACCESSORIES (REQUIRED)	

Blower (Sold Separately)

blower (Sold Separately)		
BLOWER OPTIONS		
Remote Blower (Mounted to Roof or External Wall)	VTR630D - 600 CFM	
	VTR1030D - 1000 CFM	
	VTR1330E - 1300 CFM	
Inline Blower (Mounted Between Kitchen and External Wall)	VTI610D - 600 CFM	
	VTI1010D - 1000 CFM	
Integrated Blower (Mounted in Hood)	VTN630N - 600 CFM	
	VTN1030N - 1000 CFM	
WARRANTY		
Limited Warranty Parts And Labor	2 Year	





measurements in inches and mm

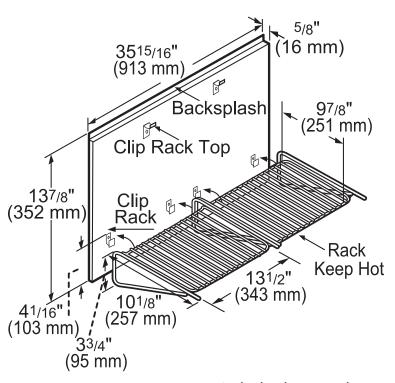
## PH36GS 27-INCH DEPTH WALL HOOD (36-INCH WIDTH) PROFESSIONAL SERIES



#### **OPTIONAL ACCESSORIES**

#### KEEP-HOT SHELF KHS36QS 36" WIDE

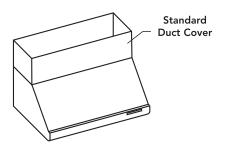
- Stainless steel finish
- Convenient shelf allows dishes to keep hot at serving temperature.
- Includes stainless steel backguard and two shelves.



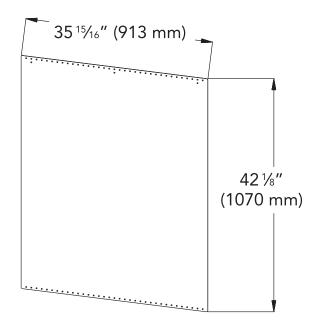
measurements in inches and mm

# 36" WIDE DUCT COVER DC36US 6" HIGH DCT36US 12" HIGH

Stainless steel duct cover for wall hood applications



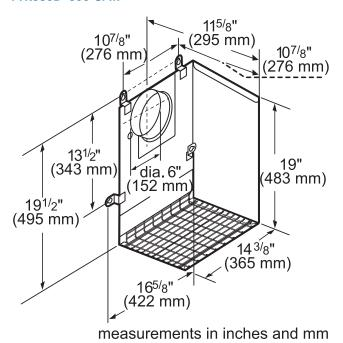
## STAINLESS STEEL BACKSPLASH PA36JBS 36" WIDE



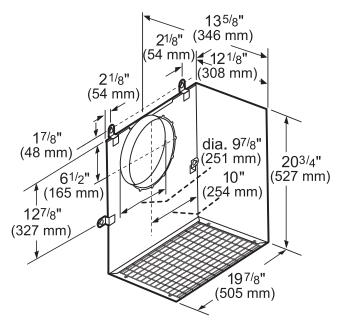


#### REMOTE BLOWERS (MOUNTED TO ROOF OR EXTERNAL WALL)

#### VTR630D-600 CFM

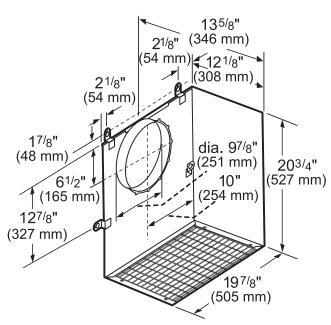


#### VTR1030D-1000 CFM



measurements in inches and mm

#### VTR1330E-1300 CFM

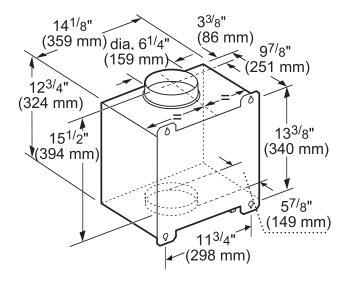


measurements in inches and mm



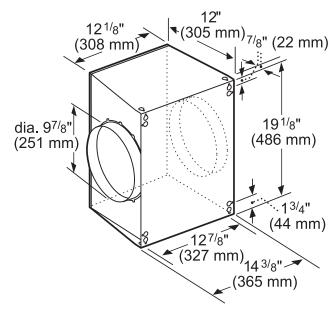
#### INLINE BLOWERS (MOUNTED BETWEEN KITCHEN AND EXTERNAL WALL)

#### VTI610D-600 CFM



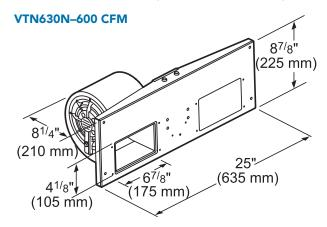
measurements in inches and mm

#### VTI1010D-1000 CFM

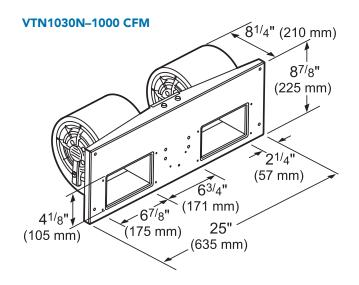


measurements in inches and mm

#### **INTEGRATED BLOWERS (MOUNTED IN HOOD)**



measurements in inches and mm

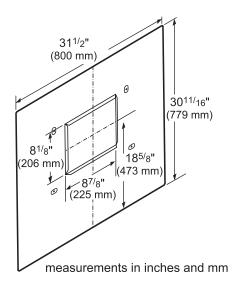


## PH36GS 27-INCH DEPTH WALL HOOD (36-INCH WIDTH)

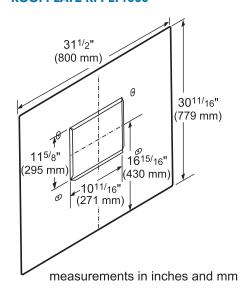


#### **REMOTE BLOWER ACCESSORIES**

#### **ROOFPLATE RFPLT600**



#### **ROOFPLATE RFPLT1000**

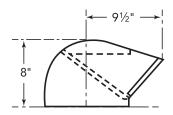


#### **EXTNCB25**

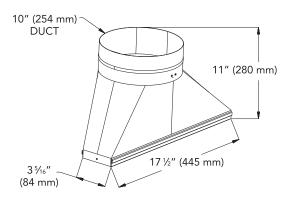
25 ft. Blower Connector Cable for use with the following Inline and Remote blowers: VTR630D, VTR1030D, VTR1330E, VTI610D, VTI1010D

#### **ROOF JACK & TRANSITION**

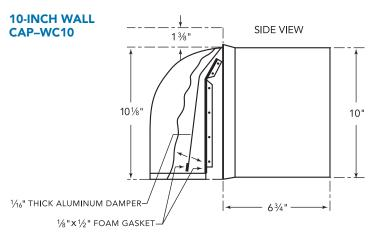
#### **ROOF JACK-RJ310**



### **TRANSITION**



#### **WALL CAPS**



These warranties give you specific legal rights and you may have other rights that vary from state to state. Full warranty and limited warranty from date of installation. For complete warranty details, refer to your Use & Care manual, or ask your dealer.

Specifications are for planning purposes only. Refer to installation instructions and consult your countertop supplier prior to making counter opening. Consult with a heating and ventilation engineer for your specific ventilation requirements. For the most detailed information, refer to installation instructions accompanying product or write to Thermador indicating the model number. Specifications are correct at time of printing. Thermador reserves the right to change product specifications or design without notice. Some models are certified for use in Canada. Thermador is not responsible for products that are transported from the U.S. for use in Canada.