## PH36HWS 24-INCH DEPTH WALL HOOD (36-INCH WIDTH)

**PROFESSIONAL® SERIES** 









#### **FEATURES & BENEFITS**

- Pro Harmony® wall hoods add bold, distinct flair to your kitchen and are crafted to complete the ultimate cooking system
- 24" in depth, a perfect companion to Pro Harmony® Ranges and Rangetops
- Powerfully Quiet® system accepts integral, inline, and remote blowers
- Dishwasher-safe stainless steel, commercial-style baffle filters
- Beautiful illumination with multi-level, vivid LED lights

#### **ACCESSORIES (OPTIONAL)**

25 ft. Blower Connector Cable - EXTNCB25W

EXTNCB25W - For use with the following inline and remote blowers: VTR630W, VTR1030W, VTR1330W, VTI610W, VTI1010W

Roofplates

RFPLT600P - For use with 600 CFM remote blower VTR630W

RFPLT1000P - For use with 1000 CFM remote blower VTR1030W and 1300 CFM blower VTR1330W

6" Tall Duct Cover, 36" Wide	DC366W			
20"- 54" Tall Duct Cover, 36" Wide	DC36TW			

Built-In Remote Control Panel

REMCPW - Ability to vertically install on cabinetry or wall to control hood in a convenient location

Roof Jack	RJ310
8" Wall Cap	WC8
10" Wall Cap	WC10

### **GENERAL PROPERTIES**

**Features** 

Multi-Level LED Lights with Fading Transitions, Automatic Mode, Check Filter Reminder Light, Delay Shut-Off

5 , ,				
Operating Mode	Ducted			
Number of Speed Settings	4-Stage			
Motor Location Blower (Sold Separately)				
Number Of Lights	2			
Bulb Type	LED			
Total Power Of The Lamps (W) 2.4				
Damper Included	Yes			
Grease Filter Material	Washable Stainless Steel			

Grease Filter Type

Stainless-Steel Commercial Style Baffle Filter

Home Connect™ (Wi-Fi Enabled)	No
TECHNICAL DETAILS	
Watts (W)	See Chart on Page 3
Current (A)	See Chart on Page 3
Volts (V)	120 V
Frequency (Hz)	60 HZ
Plug Type	120V-3 Prong
DIMENSIONS & WEIGHT	
Overall Appliance Dimensions (Width Of Canopy Included) (HxWxD) (in)	18" x 35 <b>15/16</b> " x 24"

0 3.				
DIMENSIONS & WEIGHT				
Overall Appliance Dimensions (Width Of Canopy Included) (HxWxD) (in)	18" x 35 <b>15/<sub>16</sub></b> " x 24"			
Required Distance Above Cooktop / Range Cooking Surface	30" / 30"			
Diameter of Air Duct (in) Top	10"			
Diameter of Air Duct (in) Back	10"			
Net Weight (lbs)	75 lbs			

#### **ACCESSORIES (REQUIRED)**

Blower (Sold Separately)

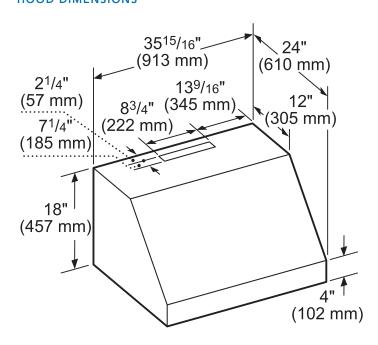
blower (30id 3eparately)						
BLOWER OPTIONS						
Remote Blower (Mounted to Roof or External Wall)	VTR630W - 600 CFM					
	VTR1030W - 1000 CFM					
	VTR1330W - 1300 CFM					
Inline Blower (Mounted Between Kitchen and External Wall)	VTI610W - 600 CFM					
	VTI1010W - 1000 CFM					
Integrated Blower (Mounted in Hood)	VTN630W - 600 CFM					
	VTN1090R - 1000 CFM					
WARRANTY						
Limited Warranty Parts And Labor	2 Year					

Page 1 of 6 07 / 18

# PH36HWS 24-INCH DEPTH WALL HOOD (36-INCH WIDTH) PROFESSIONAL® SERIES



### HOOD DIMENSIONS

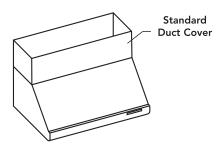


measurements in inches (mm)

### **OPTIONAL ACCESSORIES**

36" WIDE DUCT COVER DC366W 6" TALL DC36TW 20"-54" TALL

Stainless steel duct cover for wall hood applications



# REMOTE CONTROL PANEL REMCPW



Convenience at your fingertips: The remote control accessory offers the freedom to extend your hood controls to a more reachable spot

Page 2 of 6 07 / 18

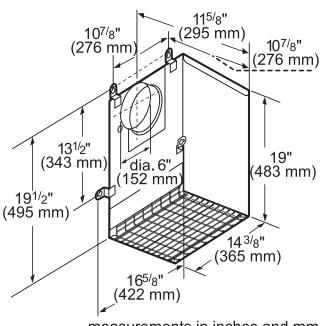
# PH36HWS 24-INCH DEPTH WALL HOOD (36-INCH WIDTH)



			ELECTRIC LOAD						
MODEL	DESCRIPTION		VTN630W	VTN1090W	VTI610W	VTI1010W	VTR630W	VTR1030W	VTR1330W
PH36HWS	36" Harmony Wall Hood	Amps	4	7.4	5.9	7.8	5.9	7.8	11.3
		Watts	480	888	708	936	708	936	1,356

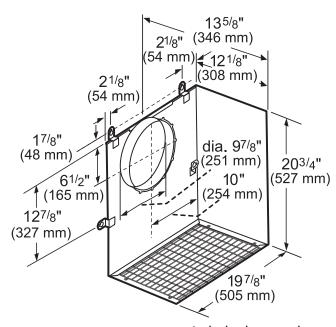
#### REMOTE BLOWERS (MOUNTED TO ROOF OR EXTERNAL WALL)

#### VTR630W-600 CFM



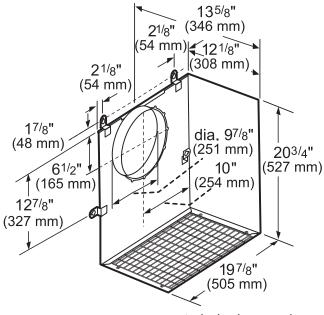
measurements in inches and mm

#### VTR1030W-1000 CFM



measurements in inches and mm

#### VTR1330W-1300 CFM



measurements in inches and mm

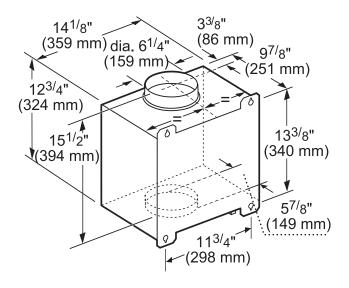
Page 3 of 6 07 / 18

# PH36HWS 24-INCH DEPTH WALL HOOD (36-INCH WIDTH) PROFESSIONAL® SERIES



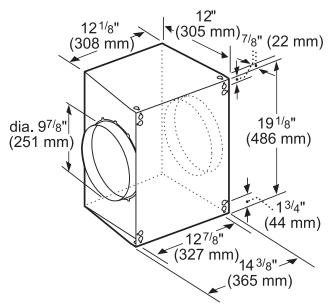
#### INLINE BLOWERS (MOUNTED BETWEEN KITCHEN AND EXTERNAL WALL)

#### VTI610W-600 CFM



measurements in inches and mm

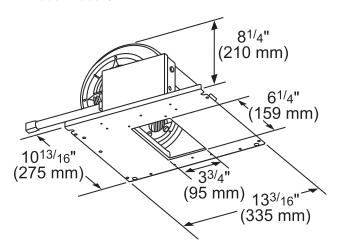
#### VTI1010W-1000 CFM



measurements in inches and mm

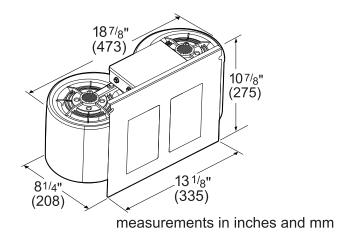
#### INTEGRATED BLOWERS (MOUNTED IN HOOD)

#### VTN630W-600 CFM



measurements in inches (mm)

#### VTN1090R-1000 CFM



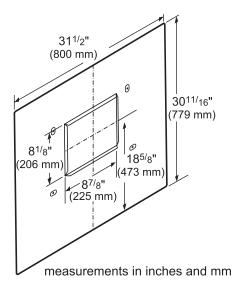
Page 4 of 6 07 / 18

# PH36HWS 24-INCH DEPTH WALL HOOD (36-INCH WIDTH) PROFESSIONAL® SERIES

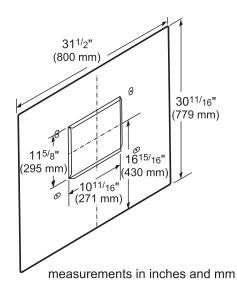


#### **REMOTE BLOWER ACCESSORIES**

#### ROOFPLATE-RFPLT600P



#### ROOFPLATE-RFPLT1000P

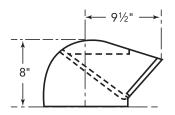


#### **EXTNCB25W**

For use with the following Inline and Remote Blowers: VTR630W, VTR1030W, VTR1330W, VTI610W, VTI1010W

#### **ROOF JACK & TRANSITION**

#### **ROOF JACK-RJ310**



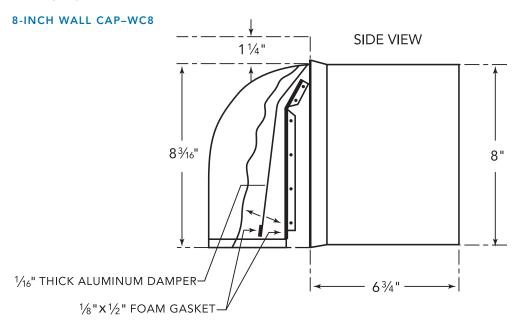
Page 5 of 6 07 / 18

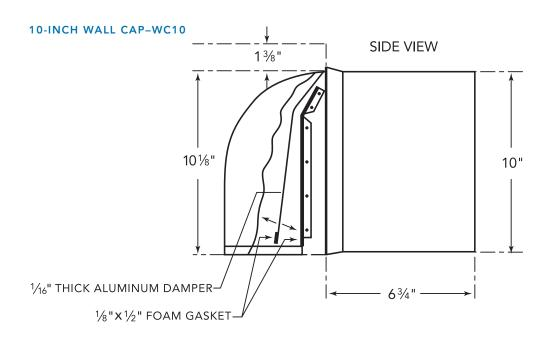
# PH36HWS 24-INCH DEPTH WALL HOOD (36-INCH WIDTH)



**WALL CAPS** 

**PROFESSIONAL® SERIES** 





These warranties give you specific legal rights and you may have other rights that vary from state to state. Full warranty and limited warranty from date of installation. For complete warranty details, refer to your Use & Care manual, or ask your dealer.

Specifications are for planning purposes only. Refer to installation instructions and consult your countertop supplier prior to making counter opening. Consult with a heating and ventilation engineer for your specific ventilation requirements. For the most detailed information, refer to installation instructions accompanying product or write to Thermador indicating the model number. Specifications are correct at time of printing. Thermador reserves the right to change product specifications or design without notice. Some models are certified for use in Canada. Thermador is not responsible for products that are transported from the U.S. for use in Canada.

1 800 735 4328 | USA THERMADOR.COM | CANADA THERMADOR.CA | ©2018 BSH HOME APPLIANCES CORPORATION. ALL RIGHTS RESERVED.

Page 6 of 6 07 / 18