T24UW900LP

UNDER-COUNTER WINE RESERVE WITH GLASS DOOR

CUSTOM PANEL-READY - LEFT HINGED







Also Available:

T24UW900RP – Right Hinged Custom Panel-Ready
T24UW920LS – Left Hinged with Professional Series Handle
T24UW920RS – Right Hinged with Professional Series Handle
T24UW910LS – Left Hinged with Masterpiece® Series Handle
T24UW910RS – Right Hinged with Masterpiece® Series Handle

FEATURES & BENEFITS

- Dual zone wine storage with adjustable temperature zones
- Full-extension wine racks
- UV resistant tempered glass door
- SoftClose® door hinges for ultra-smooth closing of the door
- LED theater lighting
- Touch electronic controls for precise temperature management

| Custom Panel-Ready | Yes |
|--|--|
| UV Resistant Glass Door | Yes |
| Reversible Door Swing | Left and Right Available |
| SoftClose® Door Hinges | Yes |
| Lighting | Adjustable LED Lighting |
| Full Width Shelves | 5 |
| Shelf Material | Wenge Triangular Hardwood dowels w/ Aluminum Front Caps |
| Full Extension Wine Racks | Yes |
| Dual Zone Wine Storage | Yes |
| Door Open Alarm | Yes |
| Touch Electronic Controls | Yes |
| STAR-K Certified Sabbath Mode | Yes |
| CAPACITY | |
| Number of Bottles | 41 |
| TEMPERATURE RANGES | |
| Upper Zone | 40°F (3°C) to 52°F (10°C |
| Lower Zone | 52°F (11°C) to 64°F (18°C) |
| TECHNICAL DETAILS | |
| Watts (W) | 150 W |
| Current (A) | 15 Amp |
| Volts (V) | 115 V |
| Frequency (Hz) | 60 Hz |
| Power Cord Length (in.) | 60" |
| Plug Type | 120V 3-Wire |
| DIMENSIONS & WEIGHT | |
| Appliance Dimensions (H x W x D) (in.) | 34 1/4 "* x 23 7/8 " x 24" |
| Required Cutout Size (H x W x D) (in.) | 34 3/4 " – 35 1/4 " x 24 3/16 " x 24 9/16 " |
| Net / Gross Weight (lbs.) | 190 / 205 lbs. |
| | |

WARRANTY

Annual Energy Consumption

Limited, Entire Appliance, Parts and Labor on any Part of the Refrigerator that Fails Because of a Manufacturing Defect

426 kWh

2 Year

Limited Warranty for Sealed Refrigeration System**; Parts and Labor 3rd to 6th Year

Limited Warranty for Sealed Refrigeration System*; Parts Only

7th to 12th Year

Page 1 of 4 08 / 18

^{*}Height adjustable + 1/2" (13 mm) with legs fully extended

^{**}Sealed refrigeration system includes compressor, evaporator, condenser, dryer / strainer and connection tubing

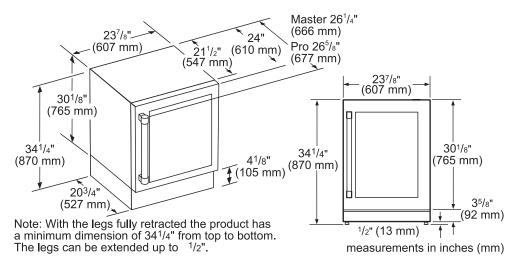
T24UW900LP

UNDER-COUNTER WINE RESERVE WITH GLASS DOOR

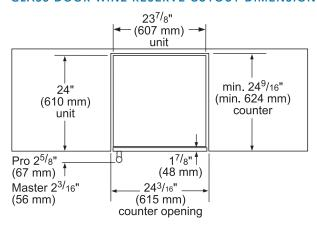
CUSTOM PANEL-READY - LEFT HINGED



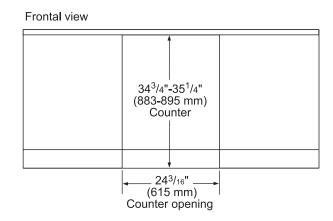
GLASS DOOR WINE RESERVE PRODUCT DIMENSIONS



GLASS DOOR WINE RESERVE CUTOUT DIMENSIONS

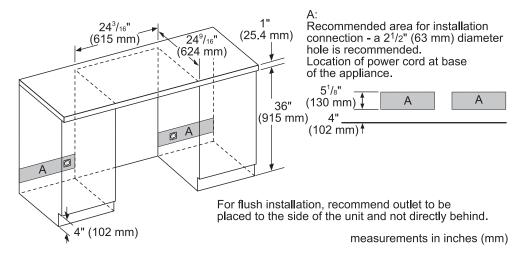


measurements in inches (mm)



measurements in inches (mm)

GLASS DOOR WINE RESERVE CUTOUT DIMENSIONS & ELECTRICAL LOCATION



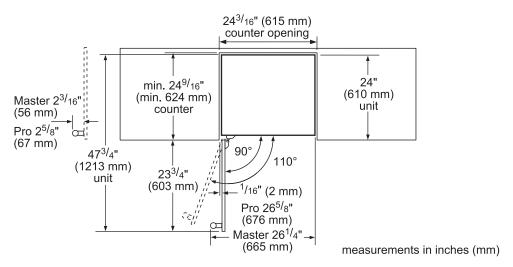
Page 2 of 4 08 / 18

T24UW900LP UNDER-COUNTER WINE RESERVE WITH GLASS DOOR

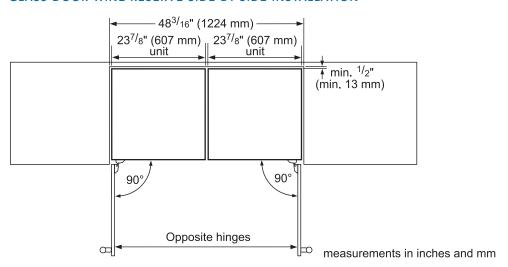


GLASS DOOR WINE RESERVE CUTOUT & DOOR SWING DIMENSIONS

CUSTOM PANEL-READY - LEFT HINGED



GLASS DOOR WINE RESERVE SIDE-BY-SIDE INSTALLATION



ACCESSORIES (OPTIONAL)

HANDLES

NOTE: Choose one handle for each glass door model, choose 2 handles for each double drawer model.



PR20HNDL20

20-Inch Professional Series Handle



MS20HNDL20

20-Inch Masterpiece® Series Handle

Page 3 of 4 08 / 18

T24UW900LP

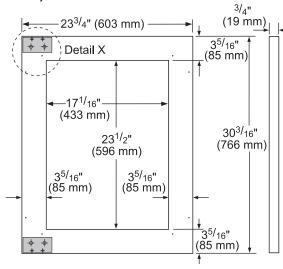
UNDER-COUNTER WINE RESERVE WITH GLASS DOOR





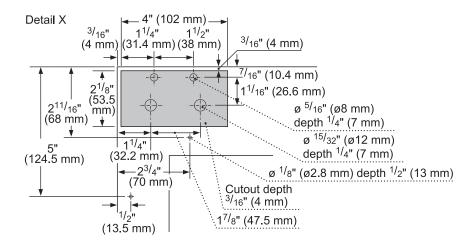
GLASS DOOR WINE RESERVE CUSTOM PANEL DIMENSIONS

Overlay Panel - Rear View



Notes:

- 1. The thickness of the overlay panel must be $^{3}/_{4}$ " (19 mm).
- 2. Overlay panel must not weigh more than 10 lbs (4.54 kg).
- 3. Overlay panels weighing more than recommended may cause damage to your appliance.
- 4. It is recommended to have the help of a second person to install the panel.
- 5. Use the recommended tools in the installation manual to facilitate the installation of the panel. Fail to use the adecuated toolingsor the help of a second person may result in damage to the panel and/or the appliance.
- 6. The following graphic shows a custom panel for a door with the hinges installed on the right-hand side. If your wine cellar has hinges installed on the left-hand side, rotate the custom panel 180° so the hinge making will be on the left.



Measurements in inches (mm)

These warranties give you specific legal rights and you may have other rights that vary from state to state. Full warranty and limited warranty from date of installation. For complete warranty details, refer to your Use & Care manual, or ask your dealer.

Specifications are for planning purposes only. Refer to installation instructions and consult your countertop supplier prior to making counter opening. Consult with a heating and ventilation engineer for your specific ventilation requirements. For the most detailed information, refer to installation instructions accompanying product or write to Thermador indicating the model number. Specifications are correct at time of printing. Thermador reserves the right to change product specifications or design without notice. Some models are certified for use in Canada. Thermador is not responsible for products that are transported from the U.S. for use in Canada.

 $1\,800\,735\,4328\,\mid\, \text{USA THERMADOR.COM}\,\mid\, \text{CANADA THERMADOR.CA}\,\mid\, \text{@}2018\,\text{BSH HOME APPLIANCES CORPORATION. ALL RIGHTS RESERVED.}$

Page 4 of 4 08 / 18