T24UW905RP

UNDER-COUNTER WINE RESERVE WITH GLASS DOOR

CUSTOM PANEL-READY - RIGHT HINGED







Also Available:

T24UW905LP - Left Hinged Custom Panel-Ready

T24UW925LS – Left Hinged with Professional Series Handle

T24UW925RS – Right Hinged with Professional Series Handle

T24UW915LS – Left Hinged with Masterpiece® Series Handle

T24UW915RS – Right Hinged with Masterpiece® Series Handle

FEATURES & BENEFITS

- Dual zone wine storage with adjustable temperature zones
- Full-extension wine racks
- UV resistant tempered glass door
- SoftClose® door hinges for ultra-smooth closing of the door
- LED theater lighting
- Touch electronic controls for precise temperature management

GENERAL PROPERTIES	
Custom Panel-Ready	Yes
UV Resistant Glass Door	Yes
Reversible Door Swing	Left and Right Available
SoftClose® Door Hinges	Yes
Lighting	Adjustable LED Lighting
Bottle Shelves	6
Shelf Material	Wenge Triangular Hardwood dowels w/ Aluminum Front Caps
Full Extension Wine Racks	Yes
Dual Zone Wine Storage	Yes
Door Open Alarm	Yes
Touch Electronic Controls	Yes
STAR-K Certified Sabbath Mode	Yes
CAPACITY	
Number of Bottles	41
TEMPERATURE RANGES	
Upper Zone	40°F (3°C) to 54°F (12°C)
Lower Zone	40°F (4.5°C) to 64°F (18°C)
TECHNICAL DETAILS	

	, ,
TECHNICAL DETAILS	
Watts (W)	150 W
Current (A)	15 Amp
Volts (V)	115 V
Frequency (Hz)	60 Hz
Power Cord Length (in.)	60"
Plug Type	120V 3-Wire
DIMENSIONS & WEIGHT	
Appliance Dimensions (H x W x D) (in.)	34 ³ /8"* x 23 ⁷ /8" x 23 ⁵ /8"
Required Cutout Size (H x W x D) (in.)	34 1/2 "-35 1/4 " × 24" × 24"

Appliance Dimensions (H x W x D) (in.)	34 3/8" × 23 7/8" × 23 5/8"
Required Cutout Size (H x W x D) (in.)	34 1/2 "-35 1/4 " x 24" x 24"
Net / Gross Weight (lbs.)	140 / 151 lbs.
EFFICIENCY	
Annual Energy Consumption	155 kWh

WARRANTY

Limited, Entire Appliance, Parts and Labor on any Part of the Refrigerator that Fails Because of a Manufacturing Defect

2 Year

Limited Warranty for Sealed Refrigeration System**; Parts and Labor

3rd to 6th Year

Limited Warranty for Sealed Refrigeration System*; Parts Only

7th to 12th Year

Page 1 of 4 11 / 21

^{*}Height adjustable $+ \frac{1}{2}$ " (13 mm) with legs fully extended

^{**}Sealed refrigeration system includes compressor, evaporator, condenser, dryer / strainer and connection tubing

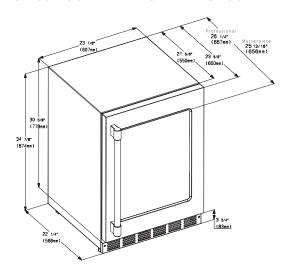
T24UW905RP

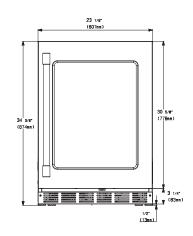
UNDER-COUNTER WINE RESERVE WITH GLASS DOOR

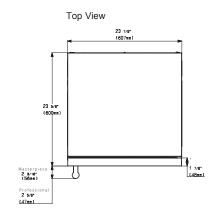




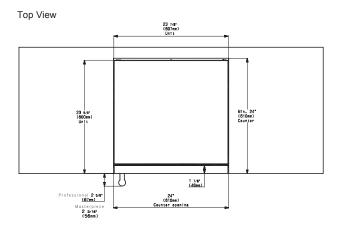
GLASS DOOR WINE RESERVE PRODUCT DIMENSIONS

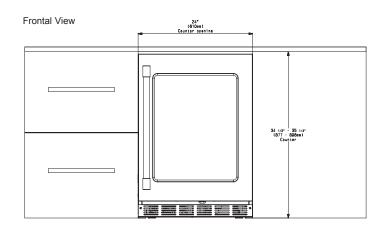




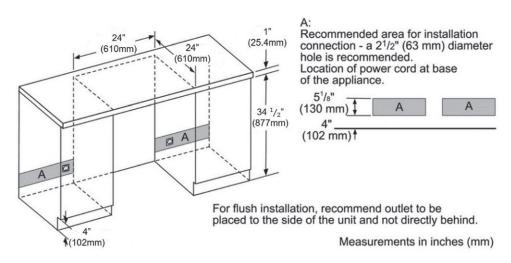


GLASS DOOR WINE RESERVE CUTOUT DIMENSIONS





GLASS DOOR WINE RESERVE CUTOUT DIMENSIONS & ELECTRICAL LOCATION

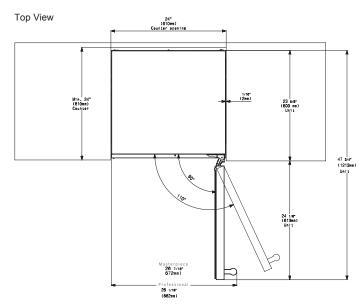


Page 2 of 4 11 / 21

T24UW905RP UNDER-COUNTER WINE RESERVE WITH GLASS DOOR

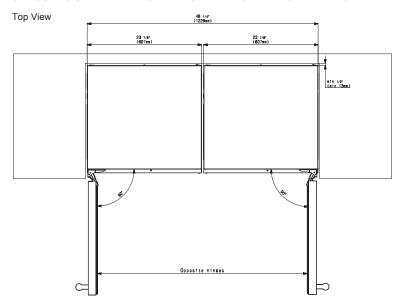


GLASS DOOR WINE RESERVE CUTOUT & DOOR SWING DIMENSIONS



CUSTOM PANEL-READY - RIGHT HINGED

GLASS DOOR WINE RESERVE SIDE-BY-SIDE INSTALLATION



ACCESSORIES (OPTIONAL)

HANDLES

NOTE: Choose one handle for each glass door model, choose 2 handles for each double drawer model.



MS22HNDL25

Professional Series Handle (25 13/16" wide)

Masterpiece® Series Handle (25 1/2" wide)

Page 3 of 4 11 / 21

T24UW905RP UNDER-COUNTER WINE RESERVE WITH GLASS DOOR



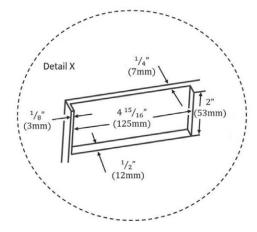
CUSTOM PANEL-READY - RIGHT HINGED

GLASS DOOR REFRIGERATOR CUSTOM PANEL DIMENSIONS

Overlay Panel - Rear View 23 3/4" (603mm) Detail X 17 1/16" (433mm) 21 13/16" (554mm) 30 13/16" (783mm)

Notes:

- 1. The thickness of the overlay panel must be ^{3/}₄" (19 mm).
- 2. Overlay panel must not weigh more than 10 lbs (4.54 kg).
- 3. Overlay panels weighing more than recommended may cause damage to your appliance.
- 4. It is recommended to have the help of a second person to install the panel. 5. Use the recommended tools in the installation manual to facilitate the installation of the panel. Failure to use the proper tools or the help of a second person may result in damage to the panel and/or the appliance.
- 6. The following graphic shows a custom panel for a door with the hinges installed on the right-hand side. If your wine cellar has hinges installed on the left-hand side, rotate the custom panel 180° so the hinge will be on the left.



These warranties give you specific legal rights and you may have other rights that vary from state to state. Limited warranty from date of purchase. For complete warranty details, refer to your Use & Care manual, or ask your dealer.

Specifications are for planning purposes only. Refer to installation instructions and consult your countertop supplier prior to making counter opening. Consult with a heating and ventilation engineer for your specific ventilation requirements. For the most detailed information, refer to installation instructions accompanying product or write to Thermador indicating the model number. Specifications are correct at time of printing. Thermador reserves the right to change product specifications or design without notice. Some models are certified for use in Canada. Thermador is not responsible for products that are transported from the U.S. for use in Canada.

 $1\,800\,735\,4328 \mid USA\,THERMADOR.COM\mid CANADA\,THERMADOR.CA\mid @2021\,BSH\,HOME\,APPLIANCES\,CORPORATION.\,ALL\,RIGHTS\,RESERVED.$

Page 4 of 4 11 / 21