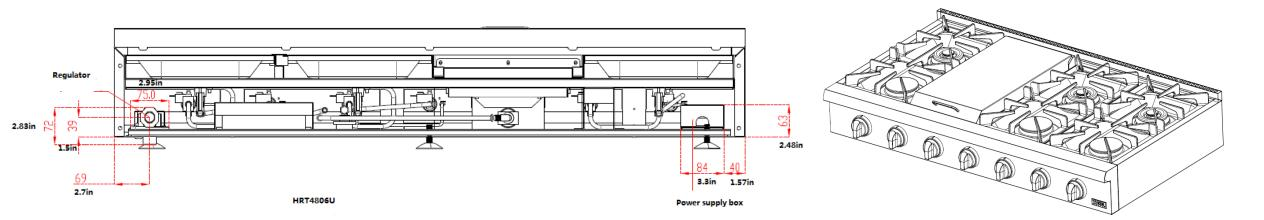
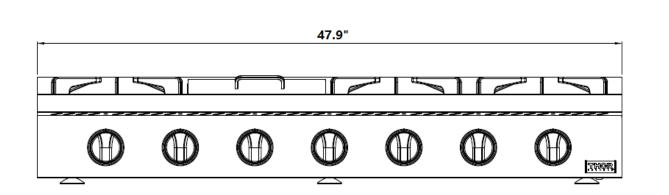
Model# HRT4806U Thor Kitchen 48-inch Professional Range Top

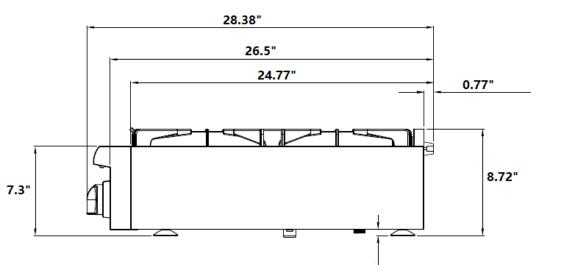




FEATURES				
Black Porcelain Drip Pan On Cook Top Heavy Duty Continuous Cast Iron Cooking Grates Automatic Re-Ignition Safety Feature	15K (650 BTU Simmer)	15K Griddle	15K (650 BTU Simmer)	15K (650 BTU Simmer)
Blue LED Control Panel Light Zinc Alloy Controller Knobs	18K		18K	18K
304 Stainless Steel Control Panel BURNER PERFORMANCE				
Total Number of Range Top Burners 3 Front Burners (Single) 3 Rear Burners (Dual burner with simmer function) Stainless Steel Griddle	6 Burners 18,000 BTU 15,000 BTU (650 BTU for Simmer) 15,000 BTU			
TECHNICAL DETAILS				
Fuel Type Electrical Requirements Circuit Breaker (A)	Natural Gas / LP Convertible 120V 15 or 20 A			
equency (Hz) 60 Hz MENSION				
Product Dimension (W x D x H) (in) Required Cutout Size (W x D x H) (in) Adjustable Range Legs	47.9"W x 28.38″D x 8.72″H 48 1/8″W x 24.77″D x 7.3″H 1/2"			
ACCESSORIES (NOT INCLUDED)				
LPKHRT4806U RG1022 RG1032	Liquid Propane Gas Conversion Kit Cast Iron Reversible Gridde Cast Iron Range Griddle			







0.5"