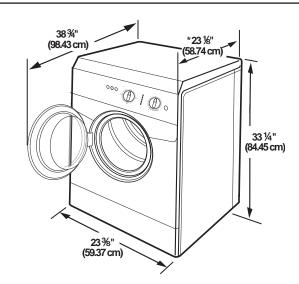


LHW0050P

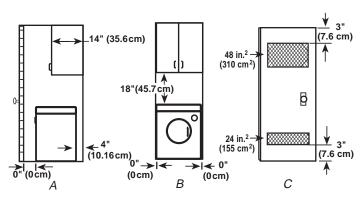
Electrical: A 120-volt, 60-Hz., AC-only, 15- or 20-amp, fused electrical supply is required. A time-delay fuse or circuit breaker is recommended. It is recommended that a separate circuit serving only this appliance be provided.

### REQUIREMENTS

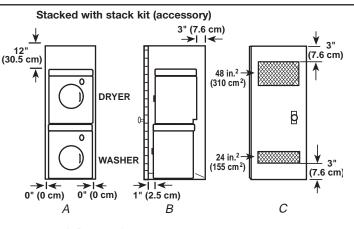


## **RECESSED OR CLOSET INSTALLATION**

#### Washer only



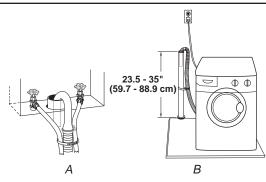
- A. Side view closet or confined area
- B. Recessed area
- C. Closet door with vents
- Additional spacing should be considered for ease of installation and servicing.
- Additional clearances may be required for wall, door and floor moldings.
- Additional spacing of 1" (2.5 cm) on all sides of the washer is recommended to reduce noise transfer.



A. Recessed area

- B. Side view closet or confined area
- C. Closet door with vents
- If a closet door is installed, the minimum air openings in the top and bottom of the door are required. Louvered doors with air openings in the top and bottom are acceptable.
- Companion appliance spacing should also be considered.

#### **DRAIN SYSTEM OPTIONS**



Standpipe drain system - wall or floor (views A & B) The standpipe drain requires a minimum diameter standpipe of 2" (5 cm). The minimum carry-away capacity can be no less than 4.2 gal. (15.9 L) per minute. A 2" (5 cm) diameter to 1" (2.5 cm) diameter standpipe adapter kit is available.

Φ Φ 23.5 - 35" <sup>|</sup> (59.7 - 88.9 cm) С

# Laundry tub drain system (view C) The laundry tub requires a minimum carry-

away capacity of 4.2 gal. (15.9 L) per minute. The top of the laundry tub must be at least 23.5" (59.7 cm) above the floor and no higher than 72" (183 cm) from the bottom of the washer.



Floor drain system (view D)

The floor drain system requires a siphon break that may be purchased separately. The siphon break must be a minimum of 28" (71 cm) from the bottom of the washer. Additional hoses might be needed.

The minimum carry-away capacity can be no less than 4.2 gal. (15.9 L) per minute.

Because Whirlpool Corporation policy includes a continuous commitment to improve our products, we reserve the right to change materials and specifications without notice.

Dimensions are for planning purposes only. For complete details, see Installation Ref. 8565591 Rev. A Instructions packed with product. Specifications subject to change without notice.

11-30-04