ESSENTIALS



GENOVA

Tucked neatly underneath your bridge cabinet, Genova quietly goes to work. Powered by the strength of its 500-CFM blower, Genova's crescent-like body delivers stunning design and quality performance. Its retractable glass visor helps in the capture of air and puts control at your fingertips requiring just a pull of the visor to control the hood's motor and lights. Packed with upgrade features like 3-speed electronic controls, dual-level halogen lights and an optional re-circulating kit, the wireless remote control almost feels gratuitous. Genova is perfect for kitchens that require a more discreet look.

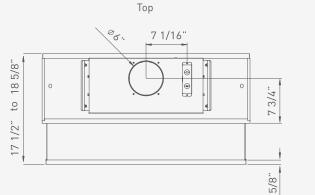
- Discreet under-cabinet design
- 290 or 500 CFM blower
- 1.7 sones at normal working speed
- 3-speed electronic controls
- Optional wireless remote control

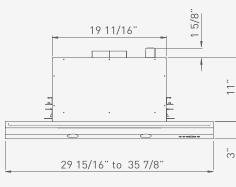




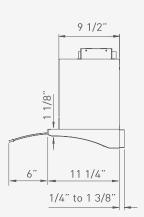


ESSENTIALS





Front



Side

GENOVA

Ε	MODEL		ZGE-E30AS / ZGE-E36AS	ZGE-E30AS290 / ZGE-E36AS290
UNDER CABIN	SIZE NET WIDTH PERFORMANCE Blower CFM, Min Max. Sones, Min Max. COLOR Stainless Steel FEATURES Controls Speed Levels Delay-Off Lighting Dual-Level Lighting Filters Recirculating		30" / 36" 29-15/16" / 35-7/8" 230 - 500 CFM 1.7 - 5.3 SS + Glass Electronic Touch 3 Yes Halogen, 50W Yes Decorative Mesh Yes	30" / 36" 29-15/16" / 35-7/8" 210 - 290 CFM 1.4 - 2.8 SS + Glass Electronic Touch 3 Yes Halogen, 50W Yes Decorative Mesh Yes
	DUCT SPECIFICATIONS Internal Blower - Vertical Internal Blower - Horizontal AC INPUT AC POWER OPTIONAL ACCESSORIES Recirculating Kit Wireless Remote Control MOUNTING HEIGHT*		6" NA 120V - 60Hz Max. 370W at 3.1 Amps ZRC-00GE 14000005 Minimum 24" - Maximum 32"	6" NA 120V - 60Hz Max. 167W at 1.4 Amps ZRC-00GE 14000005 Minimum 24" - Maximum 32"

*Mounting height refers to distance between top of cooking surface and bottom of hood.



Zephyr Corporation 2277 Harbor Bay Parkway Alameda, CA 94502

1.888.880.VENT www.zephyronline.com jan10.0101